# Maternal Mortality Review Committee Report and Maternal Mortality and Severe Maternal Morbidity Data Report Nevada, 2022-2023

November 2024



Office of Analytics

Department of Health and
Human Services

Maternal, Child, and Adolescent
Health Section

Bureau of Child, Family and
Community Wellness

Division of Public and
Behavioral Health

# **Acknowledgements**

# **Data Report Prepared by:**

### Praseetha Balakrishnan, MS

Biostatistician II

Office of Analytics

Nevada Department of Health and Human Services

# **MMRC Report Prepared by:**

### Vickie Ives, MA

**Bureau Chief** 

Division of Public and Behavioral Health

Nevada Department of Health and Human Services

# Tami Conn, MPH

**Deputy Bureau Chief** 

Division of Public and Behavioral Health

Nevada Department of Health and Human Services

# Robyn Cunnally, RN

**MMRC Nurse Abstractor** 

Division of Public and Behavioral Health

Nevada Department of Health and Human Services

# **Editing, Review, and Comments:**

# Madison Lopey, MS

Chief Biostatistician

Office of Analytics

Nevada Department of Health and Human Services

# Alexia Benshoof, MS

Health Bureau Chief

Office of Analytics

Nevada Department of Health and Human Services

### **Devin Gamboa**

Management Analyst IV

Office of Analytics

Nevada Department of Health and Human Services

# **For Additional Information Contact:**

# For data-related questions:

Office of Analytics

Nevada Department of Health and Human Services

data@dhhs.nv.gov

# For MMRC and maternal health-related questions:

Maternal, Child and Adolescent Health (MCAH)

Bureau of Child, Family and Community Wellness

Division of Public and Behavioral Health

Vickie Ives, MA: vives@health.nv.gov

Tami Conn, MPH: tconn@health.nv.gov

### **Suggested Citation:**

State of Nevada, Department of Health and Human Services, Office of Analytics (2024, November). *Maternal Mortality and Severe Maternal Morbidity, Nevada, 2022-2023*. Carson City, NV.

# **Table of Contents**

Acknowledgements	2
Introduction	4
Dedication	4
Recommendations	4
2024 Maternal Mortality Review Committee Recommendations	4
General Recommendations and Priorities of the MMRC	5
2024 Nevada Office of Minority Health and Equity Advisory Committee Recommendations	10
MMRC MMRIA Data	12
Maternal Mortality and Severe Maternal Morbidity Data Report Nevada, 2022-2023	16
Data and Equity Statement	16
Background	16
Maternal Mortality Data	17
Definitions Associated with Maternal Mortality	17
Pregnancy-Associated Death (PAD)	18
Methodology	18
General Statistics	21
Maternal Demographics	23
Underlying Causes of Pregnancy-Associated Deaths	29
Pregnancy-Related Death (PRD)	33
Methodology	33
General Statistics	33
Maternal Demographics	34
Underlying Causes of Pregnancy-Related Deaths	41
Maternal Deaths	43
Methodology	43
General Statistics	43
Maternal Demographics	44
Severe Maternal Morbidity (SMM) Data	45
Definition	45
Methodology	45
Data Sources	45
Identification of Severe Maternal Morbidity	46
Analysis	47
General Statistics	47
Indicators Associated with SMM	48

Maternal Demographics	50
Data Summary	54
MMRC Support Staff and Other Acknowledgements	56
Advisory Committee of the Office of Minority Health and Equity Members	56
Maternal Mortality Review Committee Members	57
Appendix A	59

# Introduction

Per Nevada Revised Statutes (NRS) <u>442.767</u>, a biennial report must be developed and submitted by December 31 of each even-numbered year, in collaboration with the Advisory Committee of the Office of Minority Health and Equity and the Chief Medical Officer. The report must include a description of maternal mortality (MM) and severe maternal morbidity (SMM) incidents reviewed over the preceding 24 months, ensuring confidentiality. It must also summarize identified disparities, outline corrective action plans to reduce maternal mortality and morbidity, and provide recommendations for legislation or policy changes to improve health care delivery in the state. Both the Maternal Mortality Review Committee and the Advisory Committee of the Office of Minority Health and Equity provided recommendations to reduce MM and SMM.

# **Dedication**

It is with deepest sympathy and respect that this report is dedicated to the memory of the Nevada women and birthing people whose lives were lost due to maternal mortality. Each death represents a profound loss to their families, communities, and the state, and the report honors their lives and the legacies they leave behind.

The authors acknowledge the deep impact that these tragedies have on families and loved ones and are committed to using the findings in this report to guide meaningful change. Through a comprehensive review of the data, the aim is to better understand the factors contributing to maternal mortality and severe morbidity in Nevada, with the ultimate goal of preventing future losses.

Staff extend their gratitude to the families and friends who, despite their grief, have shared their stories to help inform this work. Their courage and willingness to contribute are invaluable in collective efforts to improve maternal health and ensure every woman receives the care and support she deserves.

Sincere gratitude is also due to the Maternal Mortality Review Committee and the Advisory Committee of the Office of Minority Health and Equity who generously volunteered their time and expertise.

# Recommendations

# **2024 Maternal Mortality Review Committee Recommendations**

The Maternal Mortality Review Committee (MMRC) identified recommendations to improve care in Nevada and to improve the work of the Committee. The MMRC also identified perceived level of impact if the recommendation is implemented (giant through small) and level (system, facility, etc.) at which the recommendation would be implemented, per Centers for Disease Control and Prevention (CDC) best practices. Implementation of these recommendations would decrease preventable MM and SMM in Nevada through a range of interventions spanning medical best practices, systems level changes, social services and referral pathways, disparity and bias reduction to increase birth equity, and through policy recommendations.

Recommendations were generated by MMRC members in relation to a specific MM case review based on the facts available. For data specific to the cases reviewed by the MMRC to date please see the <u>MMRC MMRIA Data</u> section of this report. The expected impact and level descriptors of recommendations are predefined by CDC.

The definitions from CDC are below:

# Definition of Expected Impact

- **SMALL:** Education/counseling (community- and/or provider-based health promotion and education activities)
- **MEDIUM:** Clinical intervention and coordination of care across continuum of well-woman visits (protocols, prescriptions)
- LARGE: Long-lasting protective intervention (improve readiness, recognition and response to obstetric emergencies/Long-Acting Reversible Contraception (LARC)
- **EXTRA LARGE:** Change in context (promote environments that support healthy living/ensure available and accessible services)
- **GIANT:** Address social drivers of health (poverty, inequality, etc.)

### **Definitions of Levels**

- **PATIENT/FAMILY:** An individual before, during or after a pregnancy, and their family, internal or external to the household, with influence on the individual
- **PROVIDER:** An individual with training and expertise who provides care, treatment, and/or advice
- **FACILITY:** A physical location where direct care is provided ranges from small clinics and urgent care centers to hospitals with trauma centers
- **SYSTEM:** Interacting entities that support services before, during, or after a pregnancy ranges from health care systems and payors to public services and programs
- **COMMUNITY:** A grouping based on a shared sense of place or identity ranges from physical neighborhoods to a community based on common interests and shared circumstances

# **General Recommendations and Priorities of the MMRC**

Maternal Mortality Review Committees (MMRCs) and Perinatal Quality Collaboratives (PQCs) work together to improve maternal health outcomes by leveraging data and best practices with the goal of accelerating improvement efforts for maternal and infant health outcomes. MMRCs review all individual cases of maternal mortality to identify causes and systemic factors, while PQCs focus on implementing quality improvement strategies to address identified issues. The collaboration involves sharing insights from MMRC reviews with PQCs, who use this information to guide interventions, enhance clinical practices, and reduce preventable maternal deaths. This combined approach ensures systemic improvements are based on real-world data and aimed at improving care across communities. Nevada is one of two states that do not have an established PQC. The MMRC strongly supports the creation of a statewide PQC to help implement the critical MMRC recommendations detailed in this report.

Mental health and substance use disorder continue to be common contributing factors in MM, as was also seen in the prior MMRC report. Per the deaths reviewed, those experiencing substance use disorder struggle to access behavioral health treatment. The MMRC encourages strengthening continuity of care and prioritizing pregnant people or people that have given birth within 365 days in access to care. The impact of Adverse Childhood Experiences (ACEs) and the need to better address them early in the life course also continues to be a key priority highlighted in recommendations in this report and the prior MMRC legislative report.

The Nevada MMRC extends its thanks to all those involved in the successful passage of Nevada Medicaid expansion to 12 months postpartum, recognizing the immense positive impact this will have on the health and well-being of mothers and birthing people across the state.

### Giant Impact Recommendations

- 1. Nevada's birthing people should have access to trauma informed therapy resources. (Level: System)
- 2. State of Nevada agencies and programs such as the Nevada Department of Education and Department of Health and Human Services should develop and implement at least two robust evidence-based education-based programs and support to effectively screen for and address ACEs in education settings. (Level: System) (Mentioned five times; N.B., ACEs also in 2022 Legislative Report)
- 3. Nevada State Medicaid should provide acceptable and timely transportation for health care needs for Medicaid recipients with the Division of Health Care Financing and Policy assessing current system adequacy. (Level: System)
- 4. Extended access to Medicaid after delivery might have been life changing for this patient. The MMRC is grateful to the 82<sup>nd</sup> Legislature for passing Senate Bill 232 of the 82<sup>nd</sup> legislative session for expanded Medicaid coverage. (Level: System)
- 5. Give patients or consumers of health care a list of approved or in network providers immediately upon signing them up for insurance or making a referral for a condition. Increase awareness and strengthen those seeking care with support in navigating resources in mental health or in social crisis. (Level: System)
- 6. State of Nevada agencies should improve awareness of community resources for inadequate housing such as Nevada 2-1-1. (Level: System)
- 7. Realignment of payment models to incentivize value rather than volume with a focus on prevention. (Recommended twice) (Level: System)
- 8. State and federal funding needs to improve access to outpatient care for low socioeconomic status. There is a need to prioritize emergency room referrals. (Level: System)
- 9. When coordinating care for high-risk patients at increased risk of MM, clinicians should engage in more direct care coordination including warm hand-offs as an example versus just providing information/referrals for continuity of care including both physical/mental health and social determinants of health. (Level: System)
- 10. When coordinating prenatal care, clinicians should engage in more direct care coordination including warm hand-offs should be provided with patients changing to another provider to ensure the new provider's system/practice engages and follows the patient. (Level: System)
- 11. Relevant State of Nevada agencies and programs should mandate priority access to mental health and medication-assisted substance use treatment for pregnant women. (Level: Community; N.B., also in 2022 Legislative Report)
- 12. Health systems and payers should be incentivized to address upstream determinants of poor outcomes, such as extreme morbid obesity.
- 13. Providers and facilities should ensure that obese patients are counseled about weight management, risks of morbid obesity, and available treatment modalities, and these be documented in the medical record. (Level: Provider and Facility) (Mentioned two times)
- 14. Nevada needs to invest in low-income housing supports at rates that are comparable to poverty levels. (Level: System)

# Extra Large Impact Recommendations

- 1. The regulation of kratom as a controlled substance by the Nevada Board of Pharmacy should be formalized through legislation. The Nevada Board of Pharmacy should provide education to the public and providers regarding kratom use. (Level: System)
- 2. State of Nevada needs to implement more programs for free medication-assisted substance use treatment and ensure providers are available to provide the treatment in order to reduce the use of kratom for self-treatment of opioid use disorder. (Level: Community)

- 3. State of Nevada should address the shortage of mental health care available in the state of Nevada through increasing access and coordination. (Level: System)
- 4. State of Nevada needs to audit implementation of referral to admission of pregnant person with substance use disorder to evaluate the effectiveness of the Substance Abuse Prevention and Treatment Program. (Level: System)
- 5. State of Nevada agencies and programs such as the Department of Health and Human Services, Division of Public and Behavioral Health, and Behavioral Health and Wellness Program, as well as groups such as the Perinatal Health Initiative, should develop a focused campaign and dedicate funding for substance use. (Level: System) (Mentioned two times)
- 6. The State needs to increase access for inpatient and long-term mental health for pregnant and postpartum women and provide more resources for mental health for women during pregnancy and postpartum to include encouraging mental health screening in obstetric offices during pregnancy, not only postpartum. Provide a service like "care everywhere" where outside source information may pull for the patient from other sources which cues continuity of care for diagnoses, for example, if this was in place, the obstetric office may have seen the bipolar disorder diagnosis and could have worked with their patient regarding this. (Level: System)
- 7. State of Nevada agencies and programs should mandate priority access to mental health and medications for substance use treatment for pregnant persons by July 1, 2025. (Level: System)
- 8. The State of Nevada should develop a PQC to improve uptake of current standard of care recommendations. (Level: System)
- 9. Providers should take implicit bias and cultural competency training which states the need to recognize and reduce unconscious bias and links to a training at Health and Human Services as an example. (Level: Provider) (Mentioned twice)
- 10. Health care providers should practice meeting the patient where they are at and call in behavioral health for consultation to discover why patient may be apprehensive about the medical interventions proposed and include shared decision making. (Level: System)
- 11. Patient's treatment-related decision 17 years prior to death should have been continually reassessed, and shared decision making readdressed. (Level: Provider)
- 12. Evidence-based protocols should be used in pain management. (Level: Facility)
- 13. PQC should be established to drive the use of evidence-based guidelines for deep vein thrombosis (DVT) prevention at admission should be followed. (Level: System)
- 14. Recovery and safe placement resources are needed to address ability to reside away from abuser. (Level: System)

# <u>Large Impact Recom</u>mendations

- 1. The patient should have been placed on a baby aspirin daily as this has been shown to decrease the chance of developing severe pre-eclampsia and eclampsia. (Level: Provider)
- 2. Nevada Department of Health and Human Services should implement a statewide health information exchange to ensure provider have health history information. (Level: System)
- 3. Narcan should be widely available in the community for bystander administration; State should provide funding and training for support and access to Narcan. (Level: System)
- 4. Providers should diagnose and treat medical conditions in obese individuals, rather than attributing all symptoms/signs to obesity and provide training for providers in motivational interviewing. (Level: System)
- 5. Provider education about contraindications for specific contraceptive methods is needed. (Level: System)
- 6. Health care system needs to require appropriate screening, interventions, treatment for mental health during the perinatal period. (Level: System)

- 7. A LifeVest was indicated after her sentinel admission for the birth. She had a "new" diagnosis of heart failure with reduced ejection fraction with severe mitral regurgitation; a LifeVest is effective with a left ventricular ejection fraction less than 35%. Her risk of sudden cardiac death was high. Medicaid covers LifeVests and this should have been provided, also, social services should be obtained. (Level: System)
- 8. Community programs should be developed to empower and support medical consumers especially those who experience systemic racism and discrimination within the health care system in navigating and advocating for their needs in health care settings. (Level: Community)
- 9. Emergency departments/hospitals should arrange for in-house dermatologic or other biopsies for diagnosis of potential life-threatening conditions urgently in that facility rather than referring to outpatient. (Level: Facility)
- 10. Health care system needs to require appropriate screening, interventions, and treatment for mental health during the perinatal period. (Level: System) (Also mentioned in 2022 Legislative Report and repeated twice at the system level for mental health -secondary- and substance use disorder -tertiary- in 2024 report)
- 11. We should create a PQC to drive best practices to discuss the importance of screening for and treating anemia in pregnancy and postpartum. (Level: Large)
- 12. Evidence-based treatment for DVT should be followed. (Level: Provider)
- 13. The State should explore alternative identification methods to get pregnant women immediate expedited treatment. (Level: System)

# **Medium Impact Recommendations**

- 1. Recommend Office of Suicide prevention reach out to child protective services (CPS) and social workers to do training standardized depression screening. (Level: System)
- 2. Communication with patients should be in their native language with language lines to be utilized unless patient refuses. If refused, it should be documented. Family may provide an inaccurate translation. (Level: Provider)
- 3. Appropriate referral should be obtained in a timely manner without delay. (Level: Provider)
- 4. Facilities should ensure providers have access to medical translation services. (Level: Facility)
- 5. Ongoing coordination of outpatient care for chronic disease is needed. (Level: System)
- 6. The providers should be using universal validated questionnaires to screen for mental health and substance use disorders. (Level: Provider)
- 7. Providers should follow standard of care in documentation of mental health, risk factors, screenings and referrals. (Level: Provider)
- 8. The obstetric providers should be using universal questionnaire-based screening for mental health and substance use using validated questionnaires. (Level: Provider)
- 9. Narcan should be widely available in the community for bystander administration and should be given by first responders to any unresponsive person when etiology is unknown. (Level: Provider)
- 10. Anemia in pregnancy should be evaluated and treated. Her anemia was not worked up and when it did not respond to oral iron, she did not receive intravenous iron either before during or after childbirth; this is a PQC-related recommendation. (Level: Provider)
- 11. Clinicians should universally screen all patients for mental health and substance use disorders at minimum at the first prenatal visit. (Level: Provider)
- 12. Clinicians should universally screen all patients for mental health and substance use disorders at minimum at the first prenatal visit, also to include inpatient and ER/Triage as locations/clinicians that should conduct universal screening on this patient population to include inpatient standards for offering CARA plans of care for substance exposed/affected infants prior to discharge. (Level: System)

- 13. If reports are accurate, clinicians should have suspected malignancy at some point over the previous years of patient/family complaining of the issue but progressing to stage 4. (Level: Provider)
- 14. The regulation of naturopaths and holistic physicians should be formalized through legislation to ensure naturopaths/holistic clinicians offer evidence-based treatments in addition to alternatives for malignancy or suspected malignancy. The evidence supports a dramatically increased mortality rate for those that chose to not treat with evidenced-based methods and rely on holistic/natural ones solely. (Level: Provider)
- 15. Outpatient providers/clinics should ensure an accurate diagnosis. (Level: Provider)
- 16. Trauma informed care techniques should be required by relevant boards and certification agencies as a standard of practice when providing substance use treatment, by July 1, 2025, as well as by the State of Nevada, Division of Child and Family Services and local child welfare entities in child protection service provision. (Level: System, Facility, and Provider) (Mentioned three times)
- 17. Providers should establish a safety plan with any patient at risk for suicide. (Level: Provider)
- 18. Facilities should have a policy that a safety plan should be established with any patient at risk for suicide. (Level: Facility)
- 19. Postmortem genetic testing for inherited thrombophilia (blood clotting) should be performed when an unexplained clotting disorder is suspected in a young individual (such as when pulmonary thromboembolism or unprovoked myocardial infarction is detected at autopsy). (Level: Facility)
- 20. Outpatient systems should be in place to address wounds, especially those in vulnerable populations. (Level: System)
- 21. Nevada should create a PQC to drive best practices and to highlight the importance of using nondiscriminatory language around elevated body mass index. (Level: System)
- 22. Providers can communicate and coordinate care and utilize risk management and multidisciplinary care teams between providers and the patients, so the patient understands the risk of leaving against medical advice. This should include informed consent regarding risks and benefits of treatment. (Level: Provider)
- 23. State should evaluate support for victims of intimate partner violence and reduce gaps in access to services. (Level: System) (Listed twice for contributing factor selections violence and outreach)
- 24. Medicaid Office should contract with rehabilitation facilities to ensure each community has a facility that accepts Medicaid. (Level: System) (Listed twice for contributing factor selections substance use disorder and outreach)
- 25. Increase in resources are needed to address intimate partner violence (IPV) is needed. (Level: System)

### **Small Impact Recommendations**

- 1. Education to patient on importance of follow up after pregnancy. (Level: Provider)
- 2. The patient should have received magnesium sulfate upon the diagnosis of hemolysis elevated liver enzymes low platelet level (HELLP) syndrome. (Level: Provider)
- 3. Provider intervention to address substance use. (Level: Provider)
- 4. Availability of mental health services; the State should use housing-first treatment plans and pregnant women should be moved to the front of the list. (Level: System)
- 5. Psychoeducation and outreach/community campaigns about HIV treatment, and access points for treatment, community campaigns to address the experience of people of color in health care systems, and implicit bias training for providers is needed. (Level: Community)
- 6. Community should engage in robust psychoeducation about disease processes/risks/signs and symptoms post childbirth and when to activate emergency management systems or seek care. (Level: Patient/Family)
- 7. Increased awareness of signs and symptoms of a cardiac event including education on when to access the health care system is needed. (Level: Community)

8. Referral process should include education about how to access systems of care in native languages when possible. Post discharge follow up calls could be helpful in closing this gap in services. (Level: System)

# 2024 Nevada Office of Minority Health and Equity Advisory Committee Recommendations

At the September 10, 2024, meeting of the Nevada Office of Minority Health and Equity Advisory Committee, recommendations were provided and feedback on the MMRC recommendations was shared by the Committee. Implementation of these recommendations would decrease preventable MM and SMM in Nevada through a range of interventions spanning medical best practices, systems level changes, social services and referral pathways, disparity and bias reduction to increase birth equity, and through policy recommendations. Recommendations were generated by Committee members in relation to the draft 2024 Maternal Mortality and Severe Maternal Morbidity Report data, the associated MMRC recommendations, infographics based on the report, and the expertise of the Committee members. The Committee members were asked if there were recommendations they would like to add or highlight for any MMRC recommendations and Committee members also provided additional recommendations independent of the MMRC ones. Recommendations were not made in relation to MMRC individual cases as only the MMRC reviews these cases per Nevada Revised Statutes.

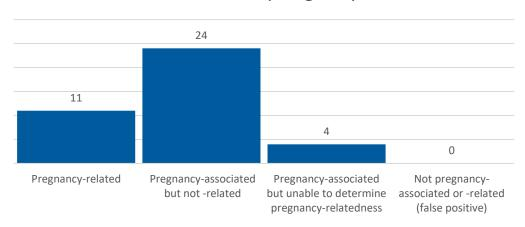
- American Indian/Alaskan Native data needs to be better represented throughout the report and suppression to prevent individual identification needs better highlighted so as not to not inadvertently create the impression that maternal mortality is not occurring among these populations. More resources specific to the 28 Nevada Tribes was recommended.
- 2. Feedback was shared that equity and disparity is not highlighted in the recommendations and the words ethnic minority and people of color were infrequent or absent in the recommendations.
- 3. Recommendations should focus on particular ethnic minorities rather than conglomerating into the concept of people of color. It was suggested to move some of the recommendations that talk about people of color and ethnic minorities to the Giant recommendations section as opposed to the Small and Large recommendations sections where people of color are mentioned.
- 4. In the Large impact recommendation eight (8), the wording "...community programs should be developed to educate medical consumers of color about advocating for themselves," was noted as problematic by many Committee members and as obscuring systemic systems roles. Suggesting patients advocating for themselves as opposed to making structural systemic changes was identified as akin to telling people to "save yourself." It was noted this recommendation could be changed to all medical consumers as opposed to people of color.
- 5. Recommendation number five (5) under the Giant impact category stated, "...give patients a list of approved in-network providers," and it was recommended there be plans to also give non-medical providers, including doulas, a list of approved in-network providers available for patients. It was also noted that it is good recommendation five (5) is touching on these issues, but there is a higher level of responsibility of how to get this population into care and specific disparities were mentioned that need addressed specific to individual underserved populations, including for people who are American Indian/Alaskan Native.
- 6. Recommendation ten (10) under Extra-large impact, "...health care providers should practice meeting the patient where they're at and then call in the behavioral health consult," spurred a recommendation to also add doulas as professionals who can be called in addition to behavioral health for consultation, where available.
- 7. Under the Medium impact recommendation, the need to add a clarification about what it means to provide referrals in a timely manner was highlighted, as was a possible gap of when mothers can see lactation consultants, especially in hospital postpartum rooms.

- 8. Adding a recommendation about addressing Cesarean-sections was made focused on how sometimes Cesarean-sections can be prevented, especially repeat Cesarean-sections. It seemed as there was no language in the recommendations about this, especially if providers want to perform vaginal birth after cesarean.
- 9. Adding a recommendation on adding any language about the undocumented in reporting of findings for pregnancy related and pregnancy associate deaths was made, including how to overcome the challenges of lack of information and sharing data.
- 10. Adding a recommendation to address the challenges in accessing doula care given doulas address many of the disparities addressed in the report, noting evidence-based data shows doulas in prenatal and postpartum care help address many of those disparities.
- 11. Sexual orientation and data on Sexual and Gender Minority populations should be considered like any other ethnic and racial minority group in MM and SMM reporting and recommendations. This is important to know especially in relation to increased access to culturally competent care and any barriers to accessing care.
- 12. Adding a recommendation to provide data regarding how substance use was divided between recreational opioids and prescription opioids was noted as important in showing where people are getting access to these substances, and it was noted as an opportunity for the Office of Analytics in framing this data more clearly and explaining the International Classification of Diseases codes in more detail, as well as better showing the relationship between non-transport accidents and drug overdose in the report.
- 13. For recommendations on increasing mental health services and timely access to those services, it could be helpful to note there are many complications when it comes to increasing access specifically for mental health services (largely because of licensure laws), defining what constitutes a mental health professional, and the ethics behind how professionals practice with vulnerable persons.
- 14. Adding a recommendation to identify why between 2014 and 2017 there was a dip in the maternal mortality rates.
- 15. Adding to recommendation ten (10) under Giant impact unbundling prenatal care for federally qualified health centers under Medicaid so primary care providers can continue to provide their primary care which addresses the issue of the high percentage of individuals with chronic disease morbidity.
- 16. Recommendation eleven (11) under Giant does not reference recreational or prescribed, but it does mention medication-based treatment, as opposed to treatment in general. It was noted there isn't available medication-based treatment for all substances, and it was recommended to rephrase the verbiage to encompass treatment that it isn't necessarily medication-based.
- 17. Adding a recommendation on provision of education as to the importance of continuation of care was suggested.
- 18. Adding a recommendation for the Silver State Health Insurance Exchange to do targeted marketing specifically to pregnant women; for example, they could promote the advanced premium tax credit for individuals who are over the income limit for Medicaid.
- 19. A recommendation under the Medium impact category was referenced on postmortem genetic testing for blood clotting. It was noted due to the high percentage of pregnancy-related deaths, this recommendation should be in the Large or Giant impact category.

# **MMRC MMRIA Data**

The following aggregate data includes cases reviewed and finalized by the MMRC from 2018 to 2020 (1 case reviewed in 2018, all of 2019, and a partial year from 2020). Since inception, the MMRC has reviewed a total of 39 deaths to date. The following data charts use N=39 and were pulled from the Maternal Mortality Review Information Application (MMRIA) Data System in an aggregate report to ensure that the cases reviewed are non-identifiable. Due to the small number of deaths reviewed, please interpret the data with caution. All data in this section is sourced from Nevada's Maternal Mortality Review Information Application (MMRIA). MMRIA is housed and managed by the Centers for Disease Control and Prevention and administered by the Maternal, Child, and Adolescent Health Section.

# MMRC Cases Reviewed by Pregnancy-relatedness



MMRIA Figure 1: MMRIA Number of Deaths by Pregnancy Relatedness

Appendix A Data Source: Maternal Mortality Review Information Application (MMRIA)

MMRIA Figure 2: MMRC Preventability Determination

Committee determinations	Yes	No	Probably	Unknown
Did obesity contribute to the death?	4	32	3	0
Did discrimination contribute to the death?	3	17	7	12
Did mental health conditions contribute to the death?	8	17	8	6

# MMRC Cases Reviewed by Timing of Death in Relation to Pregnancy



 ${\it MMRIA Figure 3: MMRC Timing of Death in Relation to Pregnancy}$ 

Did substance use disorder contribute to the death?	15	19	3	2
Was this death a suicide?	4	32	0	3
Was this death a homicide?	3	36	0	0

MMRIA Figure 4: MMRC Determinations of Cases Reviewed

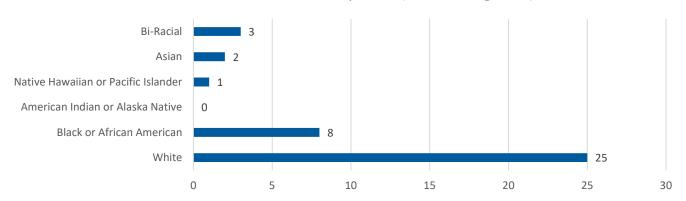
Social or Emotional Stressor	Number of Deaths
Child Protective Services involvement	21
History of childhood trauma	12
History of domestic violence	17
History of psychiatric hospitalizations or treatment	13
History of substance use	21
History of substance use treatment	12
Pregnancy unwanted	11
Prior suicide attempts	10
Recent trauma	5
Unemployment	21
Other	8
Unknown	7
None	3

MMRIA Figure 5: MMRC Determinations of Social and Emotional Stressors

Age of Mother or Birthing Person at Death (years)	Number of Deaths
< 20	2
20-24	5
25-29	12
30-34	6
35-39	10
40-44	4
45+	0
Total	39

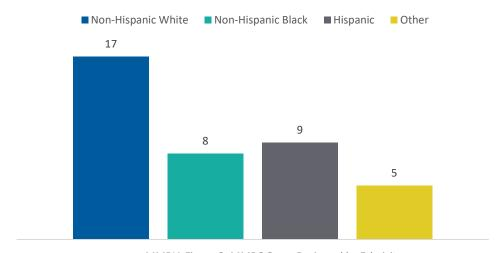
MMRIA Figure 6: MMRC Cases Reviewed by Age of Mother or Birthing Person

# MMRC Cases Reviewed by Race (OMB Categories)



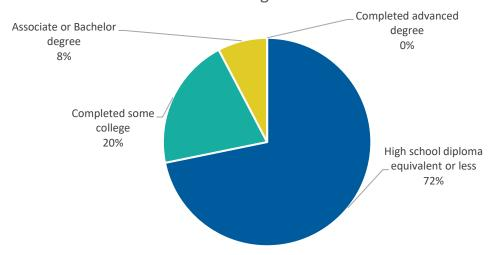
MMRIA Figure 7: MMRC Cases Reviewed by Race

# MMRC Cases Reviewed by Ethnicity



MMRIA Figure 8: MMRC Cases Reviewed by Ethnicity

# MMRC Cases Reviewed by Educational Attainment of Mother or Birthing Person



MMRIA Figure 9: MMRC Cases Reviewed by Educational Attainment of Mother or Birthing Person

# **Maternal Mortality and Severe Maternal Morbidity Data** Report Nevada, 2022-2023

By the Nevada Office of Analytics

# **Data and Equity Statement**

Demographic language may differ throughout this report depending on the sources from which data were retrieved. To report the data accurately, variables such as race, ethnicity and sex are described in the report as they were in the source data. Every effort has been made to be inclusive and equitable across every demographic to provide a fair and accurate representation of the people of Nevada. The Department of Health and Human Services recognizes the terms female and woman do not include all birthing people but used descriptors as presented in source data, such as when referring to rates per 100,000 women of reproductive age.

The data in the remainder of this report is sourced from different origins than the MMRC case review data discussed in the MMRC MMRIA section above. It is important to note that data suppression to ensure confidentiality impacts the presentation of groups with smaller numbers. Data relating to American Indian/Alaska Native and Native Hawai'ian/Pacific Islander and other groups can be impacted by best practices related to data suppression to protect from individual identification.

# **Background**

The Nevada Maternal Mortality Review Committee was established in 2020. The committee reviews all pregnancy-associated deaths in Nevada (encompassing all deaths of Nevadans while pregnant or within one year of the end of pregnancy, due to any cause) and develops recommendations to prevent future deaths. 1 Nevada Revised Statutes (NRS) 442.767 states that the Department of Health and Human Services compile and publish a biennial report on or before December 31 of each even-numbered year consisting of data concerning maternal mortality and severe maternal morbidity in this State. This report will cover the years 2018 through 2023 and focusing on 2022 and 2023 as these are the most recent two years for which data is available.

### **Maternal Mortality**

Maternal mortality is defined as deaths due to complications from pregnancy or childbirth. This report provides insight into demographic characteristics, cause of death, and drug overdose deaths associated with pregnancy-associated deaths from January 2022 to December 2023. This report also provides data on pregnancy-related deaths from Pregnancy Maternal Surveillance System (PMSS) during 2012 through 2019. PMSS is a national surveillance program conducted by the Centers for Disease Control and Prevention (CDC) to understand better the risk factors for and causes of pregnancy-related deaths in the United States. The Nevada Department of Health and Human Services Office of Analytics annually provides a list of pregnancy-associated deaths to the CDC. <sup>2</sup> Medically trained epidemiologists at the CDC review and analyze the cases provided, determine which cases meet the CDC's definition of pregnancy-related mortality, and send a list of cases back to the Office of Analytics. At the time of this report, 2019 data was the latest year available which is included in this report. For more information on PMSS, please visit CDC PMSS.

# **Severe Maternal Morbidity**

Maternal morbidity is a continuum from mild adverse effects to life-threatening events or death.<sup>3</sup> Severe Maternal Morbidity (SMM) refers to conditions and diagnoses which indicate potentially life-threatening maternal complications. SMM includes unexpected outcomes of labor and delivery resulting in significant

Nevada Legislature website. https://www.leg.state.nv.us/nrs/nrs-442.html#NRS442Sec767

<sup>&</sup>lt;sup>2</sup> https://www.cdc.gov/maternal-mortality/preventing-pregnancy-related-deaths/?CDC\_AAref\_Val=https://www.cdc.gov/reproductivehealth/maternal-mortality/preventing-pregnancy-related-deaths.html <sup>3</sup> Severe Maternal Morbidity, New York City, 2008-2014. https://www.nyc.gov/assets/doh/downloads/pdf/data/severe-maternal-morbidity-data.pdf

short- or long-term consequences to health. SMM relates to higher risks of adverse pregnancy outcomes like preterm birth and infant death.<sup>4</sup> SMM is associated with a high rate of preventability. SMM can be considered a near miss for maternal mortality because, without identification and treatment, the conditions would lead to maternal death in some cases. Identifying SMM is important for preventing injuries leading to mortality and highlighting opportunities to avoid repeat injuries. This report highlights Nevada disparity data on severe maternal morbidity across race, ethnicity, geography, insurance status, education, age, as well as prenatal and delivery characteristics such as prenatal care initiation, adequacy of prenatal care, parity, method of delivery, plurality, and chronic disease.

# **Maternal Mortality Data**

As noted previously, maternal mortality is defined as deaths due to complications from pregnancy or childbirth. There are three terms or definitions related to maternal mortality, and they are described below and shown in Figure 1. Populations are disparately impacted by maternal mortality are reflected in the below graphs and tables.

# **Definitions Associated with Maternal Mortality**

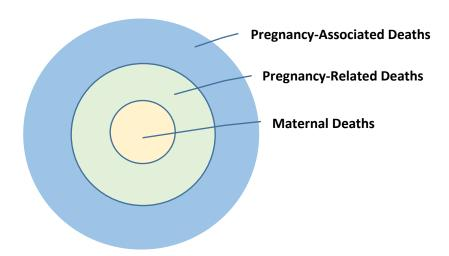
**Pregnancy-Associated Death (PAD)** is the death of a person while pregnant or within one year of the termination of pregnancy, regardless of the cause. Pregnancy-associated death ratio is the number of pregnancy-associated deaths per 100,000 live births.

**Pregnancy-Related Death (PRD)** is the death of a person during pregnancy or within one year of the end of pregnancy, from a pregnancy complication, a chain of events initiated by pregnancy, or the aggravation of an unrelated condition by the physiologic effects of pregnancy. Pregnancy-related death ratio is the number of pregnancy-related deaths per 100,000 live births.

**Maternal Death** is the death of a person while pregnant or within 42 days of the termination of pregnancy, regardless of the duration and site of pregnancy, from any cause related to or aggravated by the pregnancy or its management, but not from accidental or incidental causes.

 $<sup>^{4} \</sup>underline{\text{https://www.acog.org/clinical/clinical-guidance/obstetric-care-consensus/articles/2016/09/severe-maternal-morbidity-screening-and-review.}$ 

Figure 1: Relationship Among Three Parts of Maternal Mortality – Pregnancy-Associated Deaths, Pregnancy-Related Deaths, and Maternal Deaths



The Maternal Mortality section of this report will explore Pregnancy-Associated Deaths, then Pregnancy-Related Deaths, and finally Maternal Deaths.

# Pregnancy-Associated Death (PAD) Methodology

### **Data Sources**

### Web-Enabled Vital Records Registry Systems (WEVRRS)

Statewide births, deaths, and fetal deaths are collected by the Office of Vital Records, in the Division of Public and Behavioral Health. WEVRRS is a software utilized by physicians, registered nurses, midwives, informants or funeral directors, and other individuals to collect and consolidate birth and death-related information.

### Hospital Billing Data (Emergency Department Encounter and Hospital Inpatient Admissions)

The hospital billing data provides health billing data for emergency department encounters and inpatient admissions for Nevada's non-federal hospitals. NRS 449.485 mandates all hospitals in Nevada report information as prescribed by the Director of the Department of Health and Human Services. The data are collected using a standard universal billing form. The data includes demographics such as age, gender, race/ethnicity, and uses International Classification of Diseases-9-Clinical Modification (ICD-9-CM) diagnoses codes and International Classification of Diseases-10-Clinical Modification (ICD-10-CM) diagnoses. ICD-10-CM diagnoses codes replaced ICD-9-CM diagnoses codes in the last quarter of 2015. Therefore, data prior to last quarter in 2015 may not be directly comparable to data thereafter. In addition, the data includes billed hospital charges, procedure codes, discharge status, and external cause of injury codes. The billing information is for billed charges and not the actual payment received by the hospital.

### **State Demographer Data**

The Nevada State Demographer provides the Nevada population of women of reproductive age which is used in calculating rates.

# Identification of Pregnancy-Associated Deaths

The methodology is based on Reference Guide for Pregnancy-Associated Death Identification which was developed by the Pregnancy-Associated Death Identification Workgroup, consisting of members from state departments of health and the Centers for Disease Control and Prevention (CDC)<sup>5</sup>.

# **Identifying by Vital and Hospital Discharge Records Linkages**

A death data set is created for a given year for all Nevada female residents ages 10-60 years. Two data sets (birth and fetal death records, delivery and postpartum emergency department encounter and hospital inpatient admission records) are created for the same given calendar year and previous calendar year. Death records of people ages 10-60 years are first linked with birth and fetal death records based on mother's social security number (SSN). Death records of people ages 10-60 years that are not linked using SSN are then matched to birth and fetal death records using mother's first name, mother's last name, and mother's date of birth. Non-matched death records are then linked with delivery and postpartum emergency department encounter and hospital inpatient admission records based on mother's SSN, mother's name, and date of birth. SAS software is used for the linkages.

### **Identifying by Causes of Death Information**

Some pregnancy-associated deaths, such as those occurred early during pregnancy, will not have birth or fetal death records to link. In order to identify pregnancy-associated deaths among those death records, the only records selected are death records of female ages 10-60 where the underlying causes of death were coded in A34 and O00-O99.9 (i.e., ICD-10 codes related to pregnancy) and/or the literal death cause field contains any of the following pregnancy-related terms: amniotic, chorioamnionitis, eclampsia, ectopic, intrauterine fetal demise, peripartum, peripartum cardiomyopathy, placental, postpartum, pregnancy, pregnant, uterine hemorrhage, and uterine rupture. Selected pregnancy-associated deaths should be confirmed with additional data sources to avoid misclassification. Examples of additional confirmatory sources are provided in the section on Additional Data Sources.

### **Identifying by Pregnancy Checkboxes on the Death Records**

Staff also select death records of females ages 10-60 where the pregnancy checkbox on the death record was checked as: pregnant at time of death, not pregnant but pregnant within 42 days of death or not pregnant but pregnant 43 days to one year before death. Selected pregnancy-associated deaths should be confirmed with additional data sources to avoid misclassification. Examples of additional confirmatory sources are provided in the section on Additional Data Sources.

<sup>5</sup> Centers for Disease Control and Prevention (CDC). "Reference Guide for Pregnancy-Associated Death Identification." https://www.cdc.gov/maternal-mortality/dfe-module/pdfs/DRH Busacker Web Reference-for-the-Identification-of-Pregnancy-Associated-Deaths Dec2023.pdf

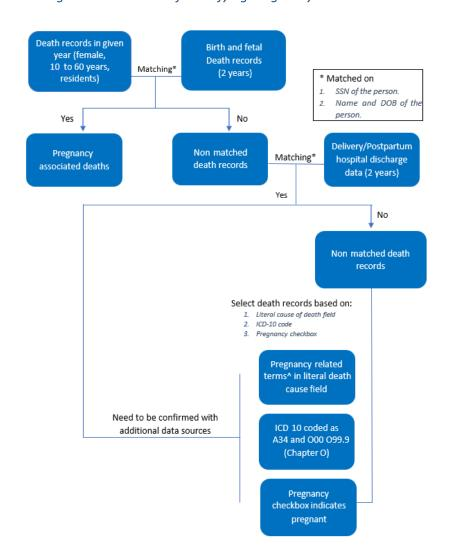


Figure 2: Flow Chart of Identifying Pregnancy-Associated Deaths

^ Pregnancy-related terms are amniotic, chorioamnionitis, eclampsia, ectopic, intrauterine fetal demise, peripartum, peripartum cardiomyopathy, placental, postpartum, pregnancy, pregnant, uterine hemorrhage, and uterine rupture.

### **Additional Data Sources**

Additional data sources identified by the Pregnancy-Associated Death Identification Workgroup that can help confirm pregnancy for deaths which do not link to vital records and hospital discharge records, but have pregnancy indicated by causes of death information and/or pregnancy checkbox on the death record.

- Obituaries
- Social Media
- Media and News Reports
- Certifier Confirmation
- Autopsy Reports

# **Analysis**

The analyses in the report are for pregnancy-associated deaths for Nevada residents only. Pregnancy-associated death ratio is the number of pregnancy-associated deaths per 100,000 live births. The calculation for maternal mortality ratio = (Number of resident maternal deaths/Number of resident live births) x 100,000. Pregnancy-related death rate is the number of pregnancy-related deaths per 100,000 women of reproductive age. The calculation for maternal mortality rate = (Number of resident maternal deaths/Number of resident women of reproductive age) x 100,000.

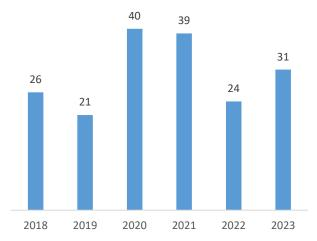
The linkages and analyses were performed by using SAS 9.4.

# **General Statistics**

There were 181 pregnancy-associated deaths (PAD) in Nevada from 2018 to 2023 (sum of counts by year displayed in Figure 3a). There was a total of 55 pregnancy-associated deaths from January 2022 to December 2023.

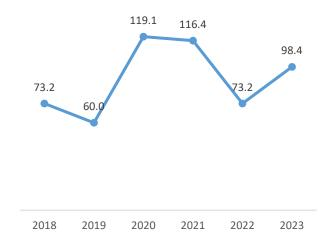
The highest ratio was in 2020, at 119.1 PAD per 100,000 live births (Figure 3b) and a rate of 6.3 PAD per 100,000 women of reproductive age (Figure 3c).

Figure 3a: Count of Pregnancy-Associated Deaths, Nevada 2018-2023



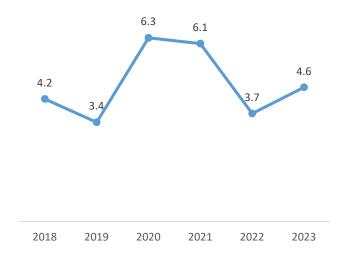
Data Sources: Hospital Inpatient Billing and Web-Enabled Vital Record Registry System (WEVRRS)

Figure 3b: Pregnancy-Associated Death Ratio per 100,000 Live Births, Nevada 2018-2023



Data Sources: Hospital Inpatient Billing and Web-Enabled Vital Record Registry System (WEVRRS)

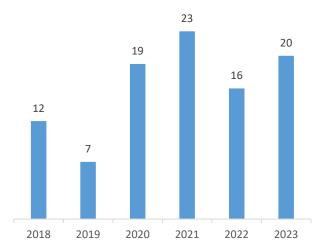
Figure 3c: Pregnancy-Associated Death (PAD) Rate per 100,000 Women of Reproductive Age by Year, Nevada 2018-2023



Data Sources: Hospital Inpatient Billing, State Demographer, Web-Enabled Vital Record Registry System (WEVRRS)

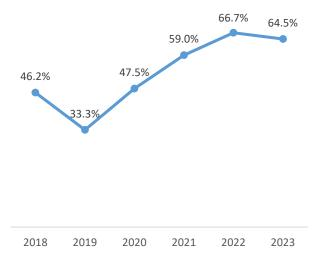
Medicaid is a major payor of Nevada births. From 2018 to 2023, over half of Nevada births had Medicaid as the primary insurance/payor source (54% of births in 2023, for example). The count of PAD cases has varied over the years (Figure 4a), and the percent of PAD cases associated with Medicaid-covered births in Nevada has increased from 46.2% to 64.5% between 2018 and 2023 (Figure 4b).

Figure 4a: Count of Pregnancy-Associated Deaths (PAD) Associated with Medicaid-covered Births, Nevada, 2018-2023



Data Sources: Hospital Inpatient Billing and Web-Enabled Vital Record Registry System (WEVRRS)

Figure 4b: Percent of Pregnancy-Associated Deaths (PAD)
Associated with Medicaid-covered Births, Nevada
2018-2023



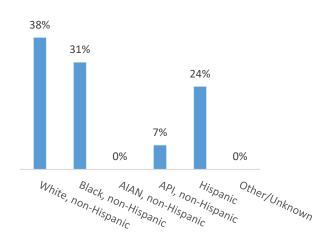
Data Sources: Hospital Inpatient Billing and Web-Enabled Vital Record Registry System (WEVRRS)

# **Maternal Demographics**

A total of 55 Nevadans had a pregnancy-associated death from 2022 through 2023. By race and ethnicity, these Nevadans who died were 38% White, non-Hispanic, 31% Black, non-Hispanic, 24% Hispanic, 7% Asian/Pacific Islander (API), non-Hispanic, 0% were American Indian/Alaska Native (AI/AN), non-Hispanic.

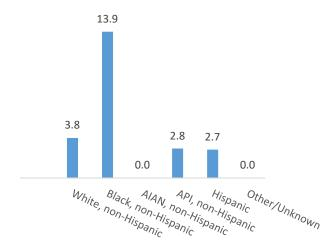
Black, non-Hispanic Nevadans had highest pregnancy-associated death ratio at 196.1 per 100,000 live births and accounted for 31% of the pregnancy-associated deaths (Figure 5a, 5b). Excluding the Other/Unknown category, White, non-Hispanic Nevadans had the second highest ratio at 88.1 per 100,000 live births. Hispanic Nevadans had the lowest death ratio at 52.6 per 100,000 live births. Additionally, Black, non-Hispanic Nevadans had the highest death rate at 13.9 per 100,000 women of reproductive age (Figure 5c), approximately 3.7 times higher than the next highest group (White, non-Hispanics at 3.8 per 100,000 women of reproductive age).

Figure 5a: Percent of Pregnancy-Associated Deaths (PAD) by Maternal Race/Ethnicity, Nevada 2022-2023



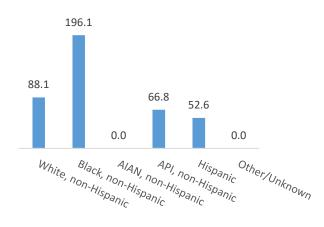
Data Sources: Hospital Inpatient Billing and Web-Enabled Vital Record Registry System (WEVRRS)

Figure 5c: Pregnancy-Associated Death (PAD) Rate per 100,000 Women of Reproductive Age by Race/Ethnicity, Nevada 2022-2023



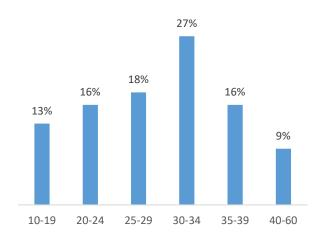
Data Sources: Hospital Inpatient Billing and Web-Enabled Vital Record Registry System (WEVRRS)

Figure 5b: Pregnancy-Associated Death (PAD) Ratio per 100,000 Live Births by Maternal Race/Ethnicity, Nevada 2022-2023



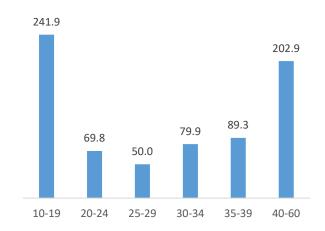
Data Sources: Hospital Inpatient Billing and Web-Enabled Vital Record Registry System (WEVRRS) Nevadans aged 30-34 accounted for a total of 27% of deaths (Figure 6a). Nevadans aged 10-19 had the highest pregnancy-associated death ratio at 241.9 PAD per 100,000 live births, followed by the 40+ age group at a ratio of 202.9 PAD per 100,000 live births (Figure 6b).

Figure 6a: Percent of Pregnancy-Associated Death (PAD) by Maternal Age Group Nevada 2022-2023



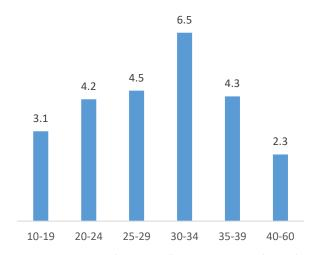
Data Sources: Hospital Inpatient Billing and Web-Enabled Vital Record Registry System (WEVRRS)

Figure 6b: Pregnancy-Associated Death (PAD) Ratio per 100,000 Live Births by Maternal Age Group, Nevada 2022-2023



Data Sources: Hospital Inpatient Billing and Web-Enabled Vital Record Registry System (WEVRRS)

Figure 6c: Pregnancy-Associated Death (PAD) Rate per 100,000 Women of Reproductive Age by Maternal Age Group, Nevada 2022-2023

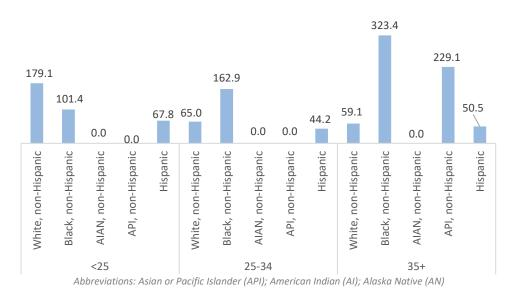


Data Sources: Hospital Inpatient Billing, State Demographer, and Web-Enabled Vital Record Registry System (WEVRRS)

Figure 7 illustrates the pregnancy-associated death ratio for each race and ethnicity within the age groups of <25, 25-34, and 35 and older. For age group <25, White, non-Hispanic Nevadans had the highest PAD ratio at 179.1 per 100,000 live births. For age group 35+, Black, non-Hispanic Nevadans had the highest PAD ratio at 323.4 per 100,000 live births, followed by Asian/Pacific Islander (API), non-Hispanic at 229.1 per 100,000 live births;

there was no count for American Indian/Alaska Native (AI/AN) and Asian/Pacific Islander (API) for age group <25 and 25-34 age group.

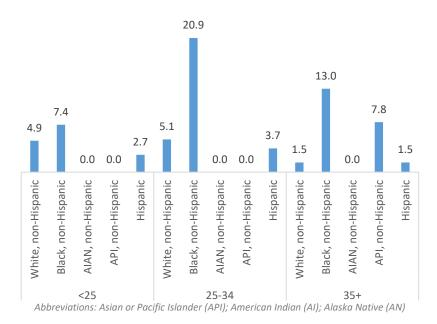
Figure 7: Pregnancy-Associated Death (PAD) Ratio per 100,000 Live Births by Maternal Age and Race/Ethnicity, Nevada 2022-2023



Data Sources: Hospital Inpatient Billing and Web-Enabled Vital Record Registry System (WEVRRS)

Black, non-Hispanic Nevadans within the age group 25-34 had the highest pregnancy-associated death rates at 20.9 per 100,000 women of reproductive age each (Figure 8).

Figure 8: Pregnancy-Associated Death (PAD) Rate per 100,000 Women of Reproductive Age by Maternal Age and Race/Ethnicity, Nevada 2022-2023

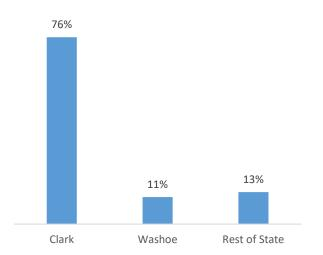


Data Sources: Hospital Inpatient Billing, State Demographer, and Web-Enabled Vital Record Registry System (WEVRRS)

Most pregnancy-associated deaths occurred in Clark County (76%) (Figure 9a). However, the Rest of State category had the highest pregnancy-associated death ratio at 112.1 per 100,000 live births and Washoe County had the lowest ratio at 62.3 per 100,000 live births (Figure 9b). Counties included in the category of Rest of State were Carson City, Churchill, Douglas, Elko, Esmeralda, Eureka, Humboldt, Lander, Lincoln, Lyon, Mineral, Nye, Pershing, Storey, and White Pine.

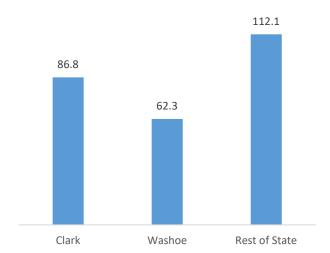
The Rest of State had the highest death rate at 5.5 per 100,000 women of reproductive age, followed by Clark County at 4.3 per 100,000 women of reproductive age (Figure 9c).

Figure 9a: Percent of Pregnancy-Associated Deaths (PAD) by County of Residence, Nevada 2022-2023



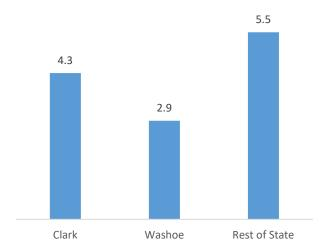
Data Sources: Hospital Inpatient Billing and Web-Enabled Vital Record Registry System (WEVRRS)

Figure 9b: Pregnancy-Associated Death (PAD) Ratio per 100,000 Live Births by County of Residence, Nevada 2022-2023



Data Sources: Hospital Inpatient Billing and Web-Enabled Vital Record Registry System (WEVRRS)

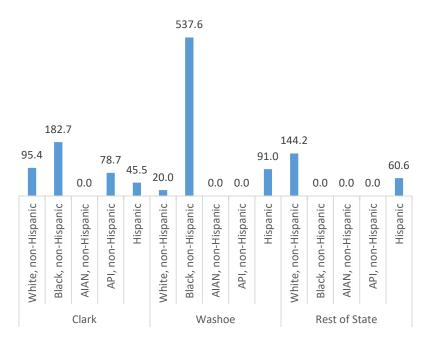
Figure 9c: Pregnancy-Associated Death (PAD) Rate per 100,000 Women of Reproductive Age by County of Residence, Nevada 2022-2023



Data Sources: Hospital Inpatient Billing, State Demographer, and Web-Enabled Vital Record Registry System (WEVRRS)

The pregnancy-associated death ratio for each race and ethnicity group within Clark County, Washoe County and Rest of State can be seen in Figure 10. In Clark County, Black, non-Hispanic Nevadans had the highest PAD ratio at 182.7 per 100,000 live births. In Washoe County, Black, non-Hispanic Nevadans had the highest PAD ratio at 537.6 per 100,000 live births. In the Rest of State, White, non-Hispanic Nevadans had the highest PAD ratio at 144.2 per 100,000 live births.

Figure 10: Pregnancy-Associated Death (PAD) Ratio per 100,000 Live Births by County of Residence and Maternal Race/Ethnicity, Nevada 2022-2023

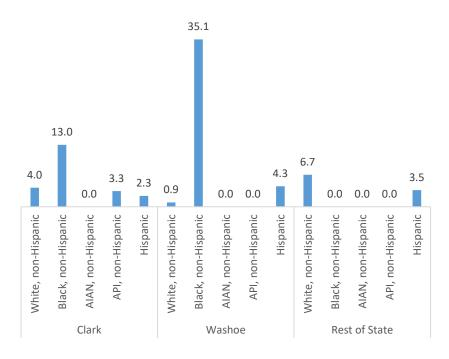


Abbreviations: Asian or Pacific Islander (API); American Indian (AI); Alaska Native (AN)

Data Sources: Hospital Inpatient Billing and Web-Enabled Vital Record Registry System (WEVRRS)

In Washoe County, Black, non-Hispanic Nevadans had the highest rate of PAD at 35.1 per 100,000 women of reproductive age (Figure 11).

Figure 11: Pregnancy-Associated Death (PAD) Rate per 100,000 Women of Reproductive Age by County of Residence and Maternal Race/Ethnicity, Nevada 2022-2023



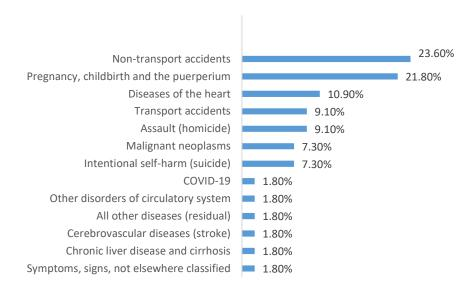
Abbreviations: Asian or Pacific Islander (API); American Indian (AI); Alaska Native (AN)

Data Sources: Hospital Inpatient Billing, State Demographer, and Web-Enabled Vital Record Registry System (WEVRRS)

# **Underlying Causes of Pregnancy-Associated Deaths**

During the years 2022 through 2023, the most common underlying cause of pregnancy-associated death were *Non-transport accidents and Pregnancy, childbirth, and the puerperium accounting* for 23.6% and 21.8% of all pregnancy-associated deaths, respectively. The next most common cause of death was *Diseases of the heart* at 10.9% of pregnancy-associated deaths (Figure 12).

Figure 12: Underlying Causes of Death for Pregnancy-Associated Deaths by Percent, Nevada 2022-2023



Data Sources: Hospital Inpatient Billing and Web-Enabled Vital Record Registry System (WEVRRS)

Table 1: Underlying Causes of Death for Pregnancy-Associated Deaths by Race/Ethnicity, Nevada 2022-2023

Causes of Death	I	/hite, non- spanic		ck, non- spanic		AIAN, non- ispanic		PI, non- ispanic	Hi	Hispanic		Other/ Unknown		Total	
	N	%	N	%	N	%	Ν	%	N	%	N	%	N	%	
Non-transport accidents	8	38.1%	3	17.6%	0	0.0%	0	0.0%	2	15.4%	0	0.0%	13	23.6%	
Pregnancy, childbirth, and the puerperium	5	23.8%	2	11.8%	0	0.0%	1	25.0%	4	30.8%	0	0.0%	12	21.8%	
Diseases of the heart	1	4.8%	4	23.5%	0	0.0%	1	25.0%	0	0.0%	0	0.0%	6	10.9%	
Transport accidents	1	4.8%	1	5.9%	0	0.0%	0	0.0%	3	23.1%	0	0.0%	5	9.1%	
Assault (homicide)	2	9.5%	1	5.9%	0	0.0%	0	0.0%	2	15.4%	0	100.0%	5	9.1%	
Malignant neoplasms	0	0.0%	2	11.8%	0	0.0%	2	50.0%	0	0.0%	0	0.0%	4	7.3%	
Intentional self-harm (suicide)	3	14.3%	0	0.0%	0	0.0%	0	0.0%	1	7.7%	0	0.0%	4	7.3%	
COVID-19	0	0.0%	1	5.9%	0	0.0%	0	0.0%	0	0.0%	0	0.0%	1	1.8%	
Other disorders of circulatory system	0	0.0%	1	5.9%	0	0.0%	0	0.0%	0	0.0%	0	0.0%	1	1.8%	
All other diseases (residual)	0	0.0%	1	5.9%	0	0.0%	0	0.0%	0	0.0%	0	0.0%	1	1.8%	
Cerebrovascular diseases (stroke)	0	0.0%	1	5.9%	0	0.0%	0	0.0%	0	0.0%	0	0.0%	1	1.8%	
Chronic liver disease and cirrhosis	1	4.8%	0	0.0%	0	0.0%	0	0.0%	0	0.0%	0	0.0%	1	1.8%	
Symptoms, signs, not elsewhere classified	0	0.0%	0	0.0%	0	0.0%	0	0.0%	1	7.7%	0	0.0%	1	1.8%	
Total	21	100.0%	17	100.0%	0	0.0%	4	100.0%	13	100.0%	0	100.0%	55	100.0%	

Abbreviations: Asian or Pacific Islander (API); American Indian/Alaska Native (AIAN).

Data Sources: Hospital Billing Data, Nevada Electronic Birth and Death Registry

Table 2: Underlying Causes of Death for Pregnancy-Associated Deaths by County of Residence, Nevada 2022-2023

Causes of Death		Clark	W	ashoe	Res	t of State	Un	known	Total		
	N	%	N	%	N	%	N	%	N	%	
Non-transport accidents	8	19.0%	3	50.0%	2	28.6%	0	0.0%	13	23.6%	
Pregnancy, childbirth, and the puerperium	10	23.8%	0	0.0%	2	28.6%	0	0.0%	12	21.8%	
Diseases of the heart	5	11.9%	1	16.7%	0	0.0%	0	0.0%	6	10.9%	
Transport accidents	4	9.5%	0	0.0%	1	14.3%	0	0.0%	5	9.1%	
Assault (homicide)	4	9.5%	1	16.7%	0	0.0%	0	0.0%	5	9.1%	
Malignant neoplasms	4	9.5%	0	0.0%	0	0.0%	0	0.0%	4	7.3%	
Intentional self-harm (suicide)	2	4.8%	0	0.0%	2	28.6%	0	0.0%	4	7.3%	
COVID-19	1	2.4%	0	0.0%	0	0.0%	0	0.0%	1	1.8%	
Other disorders of circulatory system	0	0.0%	1	16.7%	0	0.0%	0	0.0%	1	1.8%	
All other diseases (residual)	1	2.4%	0	0.0%	0	0.0%	0	0.0%	1	1.8%	
Cerebrovascular diseases (stroke)	1	2.4%	0	0.0%	0	0.0%	0	0.0%	1	1.8%	
Chronic liver disease and cirrhosis	1	2.4%	0	0.0%	0	0.0%	0	0.0%	1	1.8%	
Symptoms, signs, not elsewhere classified	1	2.4%	0	0.0%	0	0.0%	0	0.0%	1	1.8%	
Total	42	100.0%	6	100.0%	7	100.0%	0	100.0%	55	100.0%	

Data Sources: Hospital Billing Data, Nevada Electronic Birth and Death Registry

# **Drug Overdose Deaths**

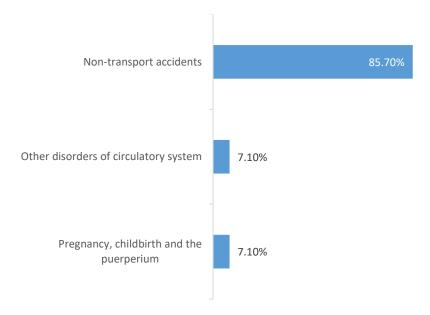
Pregnancy-associated deaths can intersect with substance use-related drug overdoses. The underlying cause of death for pregnancy-associated deaths were described above; however, additional information may be available on the death certificate which can provide more information surrounding the circumstances of death. These conditions are known as non-underlying causes of death or multiple causes of death.<sup>6</sup>

To identify drug overdose-related non-underlying causes of death for Nevadans with confirmed pregnancy-associated deaths, certain ICD-10 codes were looked for on the death records: X40-X44 (unintentional), X60-X64 (suicide), X85 (homicide), and Y10-Y14 (undetermined). These codes are related to the cause of death category of *Injury by drug overdose* (which can refer to an overdose caused by any opioid, heroin, natural and semisynthetic opioids, methadone, or other synthetic opioids (other than methadone)).

Figure 13 displays underlying causes of death for pregnancy-associated deaths that also had an ICD10 code on the death certificate confirming *Injury by drug overdose*. Most drug overdoses identified in pregnancy-associated deaths were associated with the underlying cause of death of *non-transport accidents* (85.7%). Of the drug overdoses associated with pregnancy-associated deaths, 100% were coded as unintentional overdoses

<sup>&</sup>lt;sup>6</sup> Centers for Disease Control and Prevention (CDC). Health, United States 2020-2021 – Cause of Death. https://www.cdc.gov/nchs/hus/sources-definitions/cause-of-death.htm

Figure 13: Percent of Drug Overdoses Associated with Pregnancy-Associated Deaths by Underlying Cause of Death, Nevada 2022-2023



Drug overdose deaths are identified using underlying and contributing ICD-10 cause-of-death codes X40-X44(unintentional), X60-X64(suicide), X85(homicide), and Y10-Y14 (undetermined)

Data Sources: Hospital Inpatient Billing and Web-Enabled Vital Record Registry System (WEVRRS)

# **Pregnancy-Related Death (PRD)**

# Methodology

### **Data Sources**

# **Web-Enabled Vital Records Registry Systems (WEVRRS)**

Statewide births, deaths, and fetal deaths are collected by the Office of Vital Records, in the Division of Public and Behavioral Health. WEVRRS is a software utilized by physicians, registered nurses, midwives, informants or funeral directors, and other individuals to collect and consolidate birth and death-related information.

# **State Demographer**

The Nevada State Demographer provides the Nevada population of women of reproductive age which is used in calculating rates.

# **Pregnancy Mortality Surveillance System (PMSS)**

The Centers for Disease Control (CDC) manage this system which collects national data regarding pregnancy-related deaths in the United States.

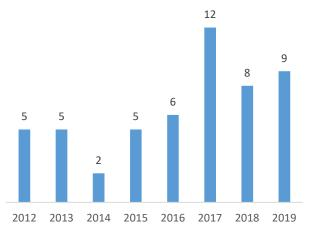
# Identification of Pregnancy-Related Deaths

CDC conducts National pregnancy-related mortality surveillance to better understand the risk factors for and causes of pregnancy-related deaths in the United States. The Pregnancy Mortality Surveillance System (PMSS) defines a pregnancy-related death as the death of a woman while pregnant or within 1 year of the end of pregnancy from any cause related to or aggravated by the pregnancy. The Nevada Department of Health and Human Services Office of Analytics annually provides a list of pregnancy-associated deaths to the CDC. Medically trained epidemiologists at the CDC review and analyze the cases provided, determine which cases meet the CDC's definition of pregnancy-related mortality, and send a list of cases back to the Office of Analytics.

# **General Statistics**

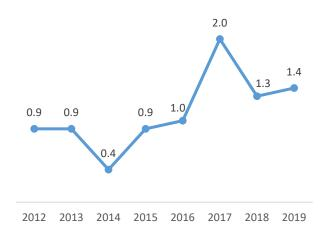
There were 52 pregnancy-related deaths for Nevada residents from 2012 to 2019 according to data from the Pregnancy Mortality Surveillance System (total of years shown in Figure 14a) -- the most recent year of data available from PMSS is 2019. The highest ratio occurred in 2017, at 33.7 per 100,000 live births (Figure 14b). The highest pregnancy-related death rate was in 2017 at 2.0 per 100,000 women of reproductive age (Figure 14c).

Figure 14a: Count of Pregnancy-Related Deaths (PRD), Nevada 2012-2019



Data Sources: Pregnancy Mortality Surveillance System (PMSS) and Web-Enabled Vital Record Registry System (WEVRRS)

Figure 14c: Pregnancy-Related Death (PRD) Rate per 100,000 Women of Reproductive Age, Nevada 2012-2019



Data Sources: Pregnancy Mortality Surveillance System (PMSS), State Demographer, and Web-Enabled Vital Record Registry System (WEVRRS)



Figure 14b: Pregnancy-Related Death (PRD) Ratio per

100,000 Live Births, Nevada 2012-2019

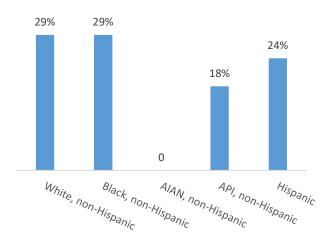
Data Sources: Pregnancy Mortality Surveillance System (PMSS) and Web-Enabled Vital Record Registry System (WEVRRS)

# **Maternal Demographics**

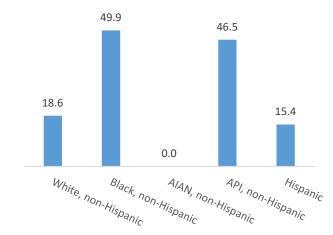
29% of the pregnancy-related deaths occurring between 2018 through 2019 (Figure 15a). Black, non-Hispanic Nevadans had the highest pregnancy-related death ratio at 49.9 per 100, 000 live births (Figure 15b). Hispanic Nevadans had the lowest death ratio of those who died at 15.4 per 100,000 live births, accounting for 24% of all deaths. AIAN, non-Hispanic Nevadans had no pregnancy-related deaths in the years under review. Black, non-Hispanic Nevadans had the highest death rate at 4.3 per 100,000 women of reproductive age (Figure 15c).

Figure 15a: Percent of Pregnancy-Related Deaths (PRD) by Race/Ethnicity, Nevada 2018-2019

Figure 15b: Pregnancy-Related Death (PRD) Ratio per 100,000 Live Births by Race/Ethnicity, Nevada 2018-2019

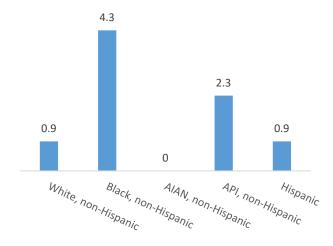


Abbreviations: Asian or Pacific Islander (API); American Indian (AI); Alaska Native (AN). Data Sources: Pregnancy Mortality Surveillance System (PMSS) and Web-Enabled Vital Record Registry System (WEVRRS)



Abbreviations: Asian or Pacific Islander (API); American Indian (AI); Alaska Native (AN). Data Sources: Pregnancy Mortality Surveillance System (PMSS) and Web-Enabled Vital Record Registry System (WEVRRS)

Figure 15c: Pregnancy-Related Death (PRD) Rate per 100,000 Women of Reproductive Age and Percent by Race/Ethnicity, Nevada 2018-2019

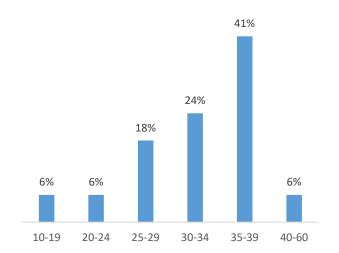


Abbreviations: Asian or Pacific Islander (API); American Indian (AI); Alaska Native (AN). Data Sources: Pregnancy Mortality Surveillance System (PMSS), State Demographer, and Web-Enabled Vital Record Registry System (WEVRRS)

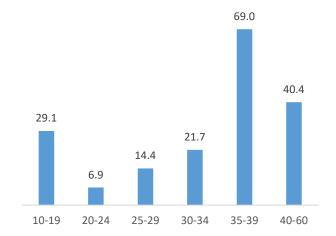
Among the 30 to 39 age group, sixty-five percent of the deaths occurred in total (Figure 16a). Nevadans aged 35-39 had the highest pregnancy-related death ratio at 69.0 per 100,000 live births, followed by 40+ age group at a ratio of 40.4 per 100,000 live births (Figure 16b). For the age group 35-39, the highest pregnancy-related death rate was at 3.4 per 100,000 women of reproductive age followed by the age group 30-34 at 2.0 per 100,000 women of reproductive age (Figure 16c).

Figure 16a: Pregnancy-Related Death (PRD) Percent by Maternal Age, Nevada 2018-2019

Figure 16b: Pregnancy-Related Death (PRD) Ratio per 100,000 Live Births, Nevada 2018-2019

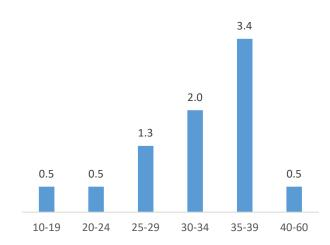


Data Sources: Pregnancy Mortality Surveillance System (PMSS) and Web-Enabled Vital Record Registry System (WEVRRS)



Data Sources: Pregnancy Mortality Surveillance System (PMSS) and Web-Enabled Vital Record Registry System (WEVRRS)

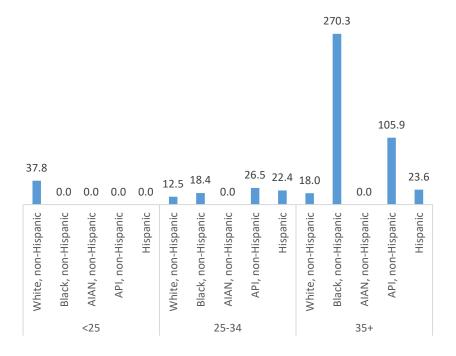
Figure 16c: Pregnancy-Related Death (PRD) Rate per 100,000 Women of Reproductive Age and Percent by Maternal Age, Nevada 2018-2019



Data Sources: Pregnancy Mortality Surveillance System (PMSS), State Demographer, and Web-Enabled Vital Record Registry System (WEVRRS)

Figure 17 illustrates the pregnancy-related death ratio for each race and ethnicity within age groups of under 25, 25-34, and 35 and older. For ages 35 and above, Black, non-Hispanic Nevadans had the highest death ratio at 270.3 per 100,000 live births and followed by Asian/Pacific Islander (API), non-Hispanic Nevadans with death ratio at 105.9 per 100,000 live births. For 25 and under, White, non-Hispanic Nevadans had the highest death ratio at 37.8 per 100,000 live births.

Figure 17: Pregnancy-Related Death (PRD) Ratio per 100,000 Live Births by Maternal Age and Race/Ethnicity, Nevada 2018-2019

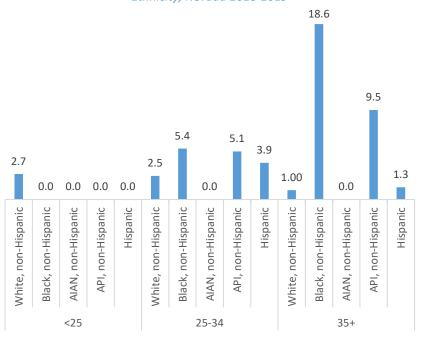


Abbreviations: Asian or Pacific Islander (API); American Indian (AI); Alaska Native (AN)

Data Sources: Pregnancy Mortality Surveillance System (PMSS) and Web-Enabled Vital Record Registry System (WEVRRS)

For the age group 35 and above, Black, non-Hispanic Nevadans had the highest death rate at 18.6 per 100,000 women of reproductive age (Figure 18).

Figure 18: Pregnancy-Related Death (PRD) Rate per 100,000 Women of Reproductive Age by Maternal Age and Race/ Ethnicity, Nevada 2018-2019

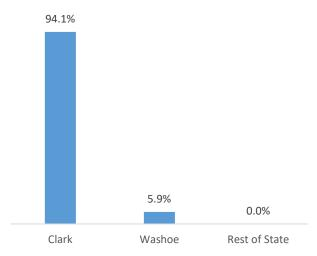


Abbreviations: Asian or Pacific Islander (API); American Indian (AI); Alaska Native (AN)

Data Sources: Pregnancy Mortality Surveillance System (PMSS), State Demographers, and Web-Enabled Vital Record Registry System (WEVRRS)

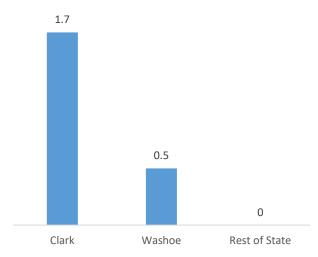
Clark County had the highest pregnancy-related death ratio at 30.2 per 100,000 live births, accounting for 94% of all pregnancy-related deaths, Washoe had 6% of all pregnancy-related deaths, and Rest of State did not have any pregnancy-related death (Figure 19a). The highest pregnancy-related death rate was in Clark County at 1.7 per 100,000 women of reproductive age (Figure 19c).

Figure 19a: Percent of Pregnancy-Related Deaths (PRD) by County of Residence, Nevada 2018-2019



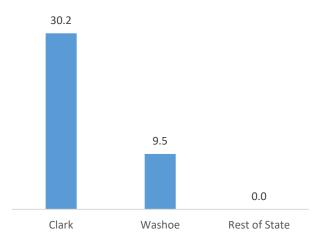
Data Sources: Pregnancy Mortality Surveillance System (PMSS) and Web-Enabled Vital Record Registry System (WEVRRS)

Figure 19c: Pregnancy-Related Death (PRD) Rate per 100,000 Women of Reproductive Age by County of Residence, Nevada 2018-2019



Data Sources: Pregnancy Mortality Surveillance System (PMSS), State Demographers, and Web-Enabled Vital Record Registry System (WEVRRS)

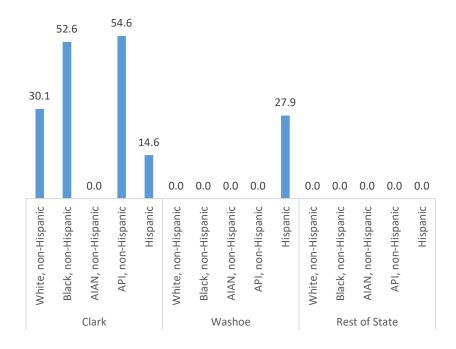
Figure 19b: Pregnancy-Related Death (PRD) Ratio per 100,000 Live Births by County of Residence, Nevada 2018-2019



Data Sources: Pregnancy Mortality Surveillance System (PMSS) and Web-Enabled Vital Record Registry System (WEVRRS)

Figure 20 illustrates the pregnancy-related death ratio for each race and ethnicity group within Clark County, Washoe County and Rest of State. In Clark County, API, non-Hispanic Nevadans had the highest ratio at 54.6 per 100,000 live births. In Washoe County, Hispanic Nevadans had the highest ratio at 27.9 per 100,000 live births, and Rest of State did not have any pregnancy-related death. There is no ratio for AIAN non-Hispanic for any of the category and Black non-Hispanic, API non-Hispanic and White non-Hispanic for Washoe county.

Figure 20: Pregnancy-Related Death (PRD) Ratio per 100,000 Live Births by County of Residence and Race/Ethnicity, Nevada 2018-2019



Abbreviations: Asian or Pacific Islander (API); American Indian (AI); Alaska Native (AN)

Data Sources: Pregnancy Mortality Surveillance System (PMSS) and Web-Enabled Vital Record Registry System (WEVRRS)

In Clark County, Black, non-Hispanic Nevadans had the highest pregnancy-related death rate at 4.6 per 100,000 women of reproductive age. In Washoe County, Hispanic Nevadans had the highest rate at 1.8 per 100,000 women of reproductive age and did not have any rates for other races (Figure 21).

4.6 2.6 1.8 1.4 0.9 0.0 0.0 0.0 0.0 0.0 0.0 0.0 0.0 0.0 0.0 White, non-Hispanic AIAN, non-Hispanic White, non-Hispanic Black, non-Hispanic non-Hispanic Hispanic White, non-Hispanic Black, non-Hispanic AIAN, non-Hispanic API, non-Hispanic Hispanic Black, non-Hispanic AIAN, non-Hispanic non-Hispanic API, Clark **Rest of State** Washoe

Figure 21: Pregnancy-Related Death (PRD) Rate per 100,000 Women of Reproductive Age by County of Residence and Race/Ethnicity, Nevada 2018-2019

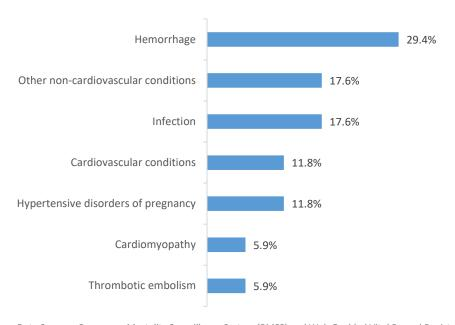
Abbreviations: Asian or Pacific Islander (API); American Indian (AI); Alaska Native (AN)Islander

Data Sources: Pregnancy Mortality Surveillance System (PMSS), State Demographer, and Web-Enabled Vital Record Registry System (WEVRRS)

# **Underlying Causes of Pregnancy-Related Deaths**

During 2018 and 2019, the most common causes of pregnancy-related death were *Hemorrhage*, which accounted for 29.4% of all pregnancy-related deaths, followed by *Infection*, and *Other non-cardiovascular conditions* both accounted for 17.6%, *Hypertensive disorders of pregnancy* and *Cardiovascular conditions* both accounted for 11.8%, *Thrombotic embolism, and Cardiomyopathy* both accounted for 5.9% of all pregnancy-related deaths (Figure 22).

Figure 22: Underlying Causes of Death of Pregnancy-Related Deaths, Nevada 2018-2019



Data Sources: Pregnancy Mortality Surveillance System (PMSS) and Web-Enabled Vital Record Registry System (WEVRRS)

Table 3: Count of Pregnancy-Related Deaths by Underlying Causes of Death, Nevada 2018-2019

Cause of Death	White, non- Hispanic		Black, non- Hispanic		AIAN, non- Hispanic		API, non- Hispanic		Hispanic		Other/ Unknown		Total	
	N	%	N	%	N	%	N	%	N	%	N	%	N	%
Hemorrhage	1	20.0%	3	60.0%	0	0 %	1	33.3%	0	0%	0	0 %	5	29.4%
Other non- cardiovascular conditions	2	40.0%	1	20.0%	0	0 %	0	0%	0	0%	0	0 %	3	17.6%
Infection	0	0%	0	0%	0	0 %	1	33.3%	2	50.0%	0	0 %	3	17.6%
Cardiovascular conditions	1	20.0%	0	0%	0	0 %	0	0%	1	25.0%	0	0 %	2	11.8%
Hypertensive disorders of pregnancy	0	0%	0	0%	0	0 %	1	33.3%	1	25.0%	0	0 %	2	11.8%
Cardio- myopathy	0	0%	1	20.0%	0	0 %	0	0%	0	0%	0	0 %	1	5.9%
Thrombotic embolism	1	20.0%	0	0%	0	0 %	0	0%	0	0%	0	0 %	1	5.9%
Total	5	100%	5	100%	0	0 %	3	100%	4	100%	0	0 %	17	100%

 ${\it AIAN stands for American Indian Alaska \ Native, and \ API is \ Asian \ Pacific \ Islander.}$ 

Data Sources: Pregnancy Mortality Surveillance System (PMSS), Nevada Electronic Birth Registry.

Table 4: Count of Pregnancy-Related Deaths by Underlying Causes of Death by County, Nevada 2018-2019

Cause of Death		Clark		Washoe		Rest of State		Total	
		%	N	%	N	%	Z	%	
Hemorrhage	5	31.3	0	0%	0	0%	5	29.4%	
Other non-cardiovascular conditions	3	18.8	0	0%	0	0%	3	17.6%	
Infection	2	12.5	1	100.0	0	0%	3	17.6%	
Cardiovascular conditions	2	12.5	0	0%	0	0%	2	11.8%	
Hypertensive disorders of pregnancy	2	12.5	0	0%	0	0%	2	11.8%	
Cardiomyopathy	1	6.3	0	0%	0	0%	1	5.9%	
Thrombotic embolism		6.3	0	0%	0	0%	1	5.9%	
Total		100	1	100	0	0%	17	100%	

Data Sources: Pregnancy Mortality Surveillance System (PMSS), Nevada Electronic Birth Registry.

# Maternal Deaths Methodology

**Data Sources** 

Data sources used to identify maternal deaths are the same as those used to identify pregnancy-related deaths.

#### Identification of Maternal Deaths

Methodology to identify maternal deaths is based upon that used to identify pregnancy-related deaths but is restricted to individuals who died while pregnant or within 42 days of the termination of pregnancy, regardless of the duration and site of pregnancy, from any cause related to or aggravated by the pregnancy or its management, but not from accidental or incidental causes regardless of the duration and site of pregnancy, from any cause related to or aggravated by the pregnancy or its management, but not from accidental or incidental causes.

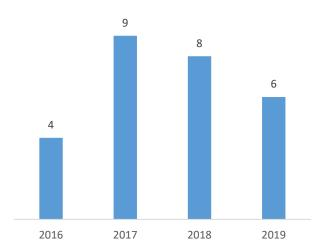
#### **General Statistics**

There were 27 maternal deaths in Nevada from 2016 to 2019 (sum of counts by year in Figure 23a).

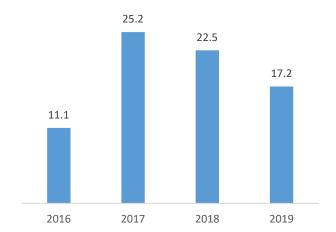
The highest ratios were in 2017 at 25.2 per 100,000 live births (Figure 23b) and a rate of 1.5 per 100,000 women of reproductive age (Figure 23c).

Figure 23a: Count of Maternal Deaths (MD), Nevada 2016-2019



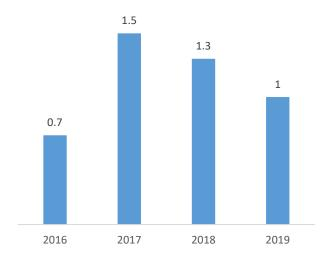


Data Sources: Pregnancy Mortality Surveillance System (PMSS) and Web-Enabled Vital Record Registry System (WEVRRS)



Data Sources: Pregnancy Mortality Surveillance System (PMSS) and Web-Enabled Vital Record Registry System (WEVRRS)

Figure 23c: Maternal Death (MD) Rate per 100,000 Women of Reproductive Age, Nevada 2016-2019



Data Sources: Pregnancy Mortality Surveillance System (PMSS), State Demographer, and Web-Enabled Vital Record Registry System (WEVRRS)

# **Maternal Demographics**

A total of 27 Nevadans had a maternal death during 2016 to 2019. By race and ethnicity, the Nevadans who died were 9 White, non-Hispanic, 7 Black, non-Hispanic, 4 Asian/Pacific Islander and 7 Hispanic. There were 6 Nevadans in the 10-29 age group, 7 in the 30-34 age group, and 14 in the 35+ age group.

# **Severe Maternal Morbidity (SMM) Data**

## **Definition**

As noted in the Background section of this report, maternal morbidity is a continuum from mild adverse effects to life-threatening events or death. Severe Maternal Morbidity (SMM) refers to conditions and diagnoses which indicate potentially life-threatening maternal complications. SMM includes unexpected outcomes of labor and delivery resulting in significant short- or long-term consequences to health. Figure 24 below illustrates the maternal morbidity continuum.

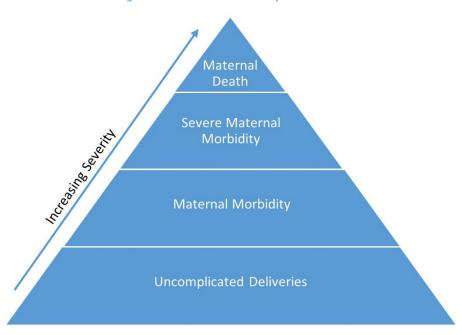


Figure 24: Maternal Morbidity Continuum

# Methodology

## **Data Sources**

#### **Nevada Electronic Birth Registry Data**

Nevada Department of Health and Human Services, Office of Vital Records used Web-enabled Vital Records Registry System (WEVRRS) to collect information on all live births in Nevada and issue birth certificates. The birth certificate contains demographic information, such as the mother's age, race, education, and pregnancy information, such as parity and prenatal care.

#### Hospital Inpatient Billing (HIB) Data

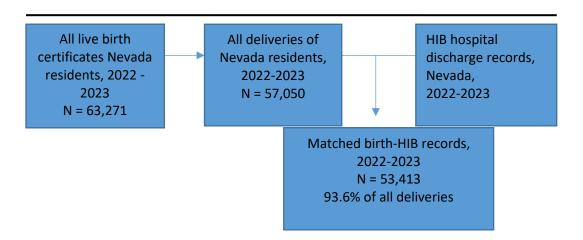
The Hospital Inpatient Billing data provides health billing data for patients discharged from Nevada's non-federal hospitals. NRS 449.485 mandates all hospitals in Nevada report information as prescribed by the director of the Department of Health and Human Services. The data are collected using a standard universal billing form. The data are for patients admitted for at least 24 hours as an inpatient but do not include patients discharged from the emergency room. The data consists of demographics such as age, gender, race/ethnicity and uses International Classification of Disease-10-Clinical 5 Modification (ICDE-10-CM) diagnoses (up to 33 diagnoses

respectively). In addition, the data includes billed hospital charges, procedure codes, length of hospital stay, discharge status, and external cause of injury codes. The billing data information is for billed charges and not the actual payment received by the hospital.

## **Identification of Severe Maternal Morbidity**

Nevada birth certificates were matched with the mother's delivery hospitalization record from Hospital Inpatient Billing (HIB) data. Multiple births (e.g., twins, triplets) were counted as one delivery (only one birth certificate was matched per hospital discharge record, even with multiple births). The total number of live births to Nevada residents was 63,271 from January 2022 to December 2023. The total number of deliveries was 57,050 comprising all records from singleton births and one record per multiple births. Approximately 93.6% of all deliveries were matched with a hospital discharge record. All analyses are based on matched data (N=53,413). Birth certificates and hospital discharge records were matched with the mother's social security number, name, birth date, medical record number, and the facility of the delivery hospitalization. Non-matched birth certificates may be due to home births, missing social security numbers, misspelled names, etc.

Figure 25: Data Matching Process for Birth Certificates and HIB Records, Nevada 2022-2023



SMM events were identified during delivery hospitalizations using an algorithm developed by researchers at the CDC. The algorithm used ICD-9/10-CM codes to identify 25 indicators of SMM that represent either serious complications of pregnancy or delivery, such as disseminated intravascular coagulation or eclampsia, or procedures used to manage serious conditions, such as blood transfusion or hysterectomy. The Alliance for Innovation on Maternal Health (AIM) methods were used to identify pregnancy deliveries, and ICD-9 was converted to ICD-10 to identify SMM indicators. Four out of 25 ICD-9 indicators did not have corresponding ICD-10 codes. Of the 21 indicators remaining, 16 were identified using ICD-10 diagnosis codes, and five were identified using ICD-10 procedure codes. A complete list of conditions and ICD-10 codes is listed in Appendix A.

To ensure that only the most severe cases of these 21 indicators during delivery hospitalizations were captured, these indicators were classified as SMM only if they additionally met one of the following criteria:

- The mother's length of stay was equal to or greater than the 90<sup>th</sup> percentile by delivery method.
- The mother was transferred before or after delivery to a different facility.
- The mother died during delivery hospitalization.
- At least one of the five procedure indicators was present.

<sup>9</sup> Callaghan WM, Creanga AA, Kuklina EV. Severe Maternal Morbidity Among Delivery and Postpartum Hospitalizations in the United States. Obstetrics and Gynecology 2012; 120:1029-36

# **Analysis**

All SMM rates were calculated per 10,000 live deliveries that successfully matched with a HIB record. Chi-square test was used to test the significance of the association between maternal characteristics and SMM. The analyses in this report include blood transfusion in SMM calculation unless otherwise noted. P-values less than 0.05 were deemed statistically significant.

Records with missing data on a variable of interest were not represented in the graph of SMM but are represented in the tables.

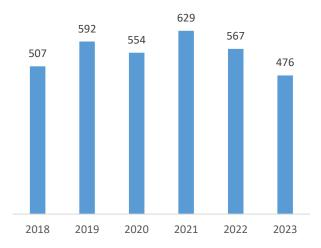
All analyses were conducted using SAS 9.4.

## **General Statistics**

Between January 2022 to December 2023, there were 1,043 identified SMM cases in Nevada.

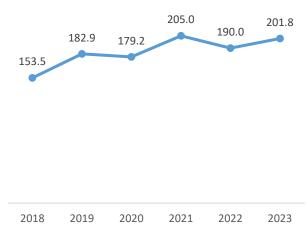
The SMM rate in Nevada increased during 2018 to 2021 from 153.5 to 205 and then slightly decreased to 201.8, with the highest rate in 2021, at 205.0 per 10,000 deliveries with a total of 629 cases in that year (Figure 26a).

Figure 26a: Count of Severe Maternal Morbidity (SMM)
Cases, Nevada 2018-2023



Data Sources: Hospital Inpatient Billing and Nevada Electronic Birth Registry

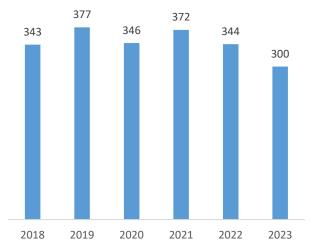
Figure 26b: Severe Maternal Morbidity (SMM) Rate per 10,000 Deliveries, Nevada 2018-2023



Data Sources: Hospital Inpatient Billing and Nevada Electronic Birth Registry

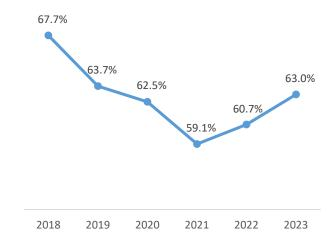
The percentage of SMM Cases with associated with Medicaid-covered births in Nevada has decreased from 67.7% to 63.0% between 2018 and 2023 (Figure 27b).

Figure 27a: Count of Severe Maternal Morbidity (SMM)
Cases associated with Medicaid-covered Births, Nevada
2018-2023



Data Sources: Hospital Inpatient Billing and Nevada Electronic Birth Registry

Figure 27b: Percent of Severe Maternal Morbidity (SMM) associated with Medicaid-covered Births, Nevada 2018-2023



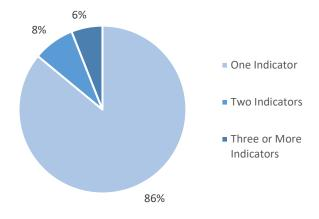
Data Sources: Hospital Inpatient Billing and Nevada Electronic Birth Registry

## **Indicators Associated with SMM**

There are 21 procedure-based or diagnosis-based indicators associated with SMM (list available in Table 5). See Appendix A for a complete list including the ICD or procedure codes used to identify these SMM indicators.

Most deliveries with SMM during 2022 to 2023 were associated with one indicator (86%), although 8% of deliveries during this time were associated with two indicators, and 6% had three or more indicators present (Figure 28).

Figure 28: Distribution of Severe Maternal Morbidity (SMM) Indicators, Nevada 2022–2023



Data Sources: Hospital Inpatient Billing and Nevada Electronic Birth Registry

Table 5 below displays the rates of SMM per 10,000 deliveries during 2022 to 2023 by diagnosis-based and procedure-based indicators. The top five diagnosis-based indicators of SMM during these years were *Disseminated intravascular coagulation* (16.8 per 10,000 deliveries), *Adult respiratory distress syndrome* (16.1 per 10,000 deliveries), *Acute Renal Failure* (14.6 per 10,000 deliveries), *Sepsis* (11.2 per 10,000 deliveries), *Shock* (11.0 per 10,000 deliveries), and *Eclampsia* (9.9 per 10,000 deliveries). Around 18.6% of *adult respiratory distress syndrome* cases were confirmed COVID-19 cases in these two years.<sup>12</sup>

Table 5: Rate of Severe Maternal Morbidity (SMM) by Diagnosis-Based and Procedure-Based Indicators per 10,000 Deliveries,
Nevada 2022–2023

SMM Indicator	Rate per 10,000 deliveries
Diagnosis-Based Indicators	
Disseminated intravascular coagulation	16.8
Adult respiratory distress syndrome*	16.1
Acute Renal Failure	14.6
Sepsis	11.2
Shock	11.0
Eclampsia	9.9
Pulmonary edema	6.0
Thrombotic embolism	3.4
Puerperal cerebrovascular disorders	1.1
Cardiac arrest/ventricular fibrillation	0.7
Sickle cell anemia with crisis	0.7
Acute myocardial infarction	0.2
Aneurysm	0.2
Procedure-Based Indicators	
Blood transfusion	153.5
Hysterectomy	15.0
Ventilation	8.6
Conversion of cardiac rhythm	0.6
Temporary Tracheostomy	0.2
SMM with Blood Transfusion Rate	195.2

<sup>\*</sup> Around 18.6% of adult respiratory distress syndrome SMM cases were confirmed COVID-19 cases in these two years.

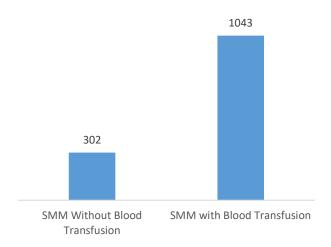
Data Sources: Hospital Inpatient Billing and Nevada Electronic Birth Registry

The top three leading procedure-based indicators of SMM were *Blood transfusion* (153.5 per 10,000 deliveries), *Hysterectomy* (15.0 per 10,000 deliveries), and *Ventilation* (8.6 per 10,000 deliveries).

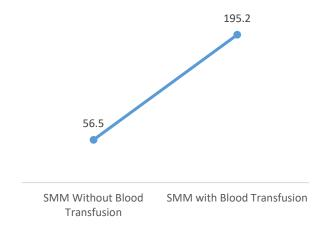
Blood transfusion is often associated with SMM as shown in national data previously mentioned. The 1,043 SMM cases identified in Nevada during January 2022 through December 2023 included all cases associated with blood transfusions. When excluding cases associated with blood transfusions, the SMM case count dropped to 302 and the rate decreased from 195.2 to 56.5 per 10,000 deliveries (Figure 29b).

Figure 29a: Count of Severe Maternal Morbidity (SMM) Cases by Blood Transfusion Indicator, Nevada 2022-2023

Figure 29b: Severe Maternal Morbidity (SMM) Rate per 10,000 Deliveries by Blood Transfusion Indicator, Nevada 2022-2023



Data Sources: Hospital Inpatient Billing and Nevada Electronic Birth Registry



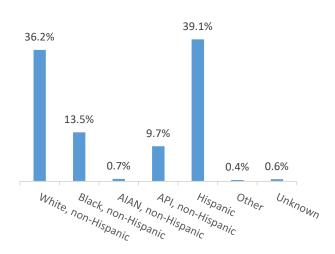
Data Sources: Hospital Inpatient Billing and Nevada Electronic Birth Registry

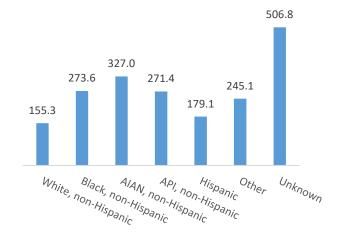
## **Maternal Demographics**

When comparing the race and ethnicity of pregnant Nevadans among the 1,043 SMM cases identified during 2022 to 2023 and excluding the Unknown category, Al/AN, non-Hispanic Nevadans had the highest rate of SMM at 327.0 per 10,000 deliveries (Figure 30b). The second highest group was Black, non-Hispanic Nevadans with an SMM rate of 273.6 per 10,000 deliveries, followed by API, non-Hispanic Nevadans at 271.4 per 10,000 deliveries. Hispanic Nevadans accounted for the highest proportion of SMM cases (39.1%) followed by White, non-Hispanic (36.2%) (Figure 30a). Hispanic and White, non-Hispanic Nevadans had the lowest rates of SMM (179.1 and 155.3 per 10,000 deliveries, respectively) (Figure 30b).

Figure 30a: Percent of Severe Maternal Morbidity (SMM) by Maternal Race/Ethnicity, Nevada 2022–2023

Figure 30b: Severe Maternal Morbidity (SMM) Rate per 10,000 Deliveries by Maternal Race/Ethnicity,
Nevada 2022–2023



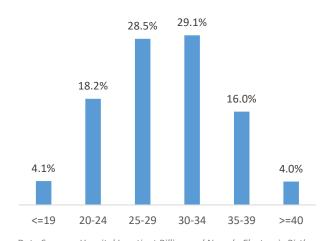


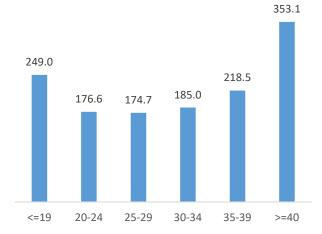
Abbreviations: Asian or Pacific Islander (API); American Indian (AI); Alaska Native (AN); Data Sources: Hospital Inpatient Billing and Nevada Electronic Birth Registry Abbreviations: Asian or Pacific Islander (API); American Indian (AI); Alaska Native (AN); Data Sources: Hospital Inpatient Billing and Nevada Electronic Birth Registry

When stratifying SMM cases by age groups, although the 40 years and older age group only accounted for 4.0% of all SMM cases, they had the highest SMM rate of 353.1 per 10,000 deliveries (Figure 31b). The 25-29 age group accounted for approximately 28.5% of SMM cases and had the lowest rate of SMM (174.7 per 10,000 deliveries).

Figure 31a: Severe Maternal Morbidity (SMM) Percent by Maternal Age, Nevada 2022- 2023

Figure 31b: Severe Maternal Morbidity (SMM) Rate per 10,000 Deliveries by Maternal Age, Nevada 2022–2023





Data Sources: Hospital Inpatient Billing and Nevada Electronic Birth Registry Data Sources: Hospital Inpatient Billing and Nevada Electronic Birth Registry

Table 6 shows the comparisons of maternal demographic characteristics among SMM cases. When considering the SMM rate, including blood transfusions, the SMM is significantly associated with maternal age (p < 0.0001), maternal race and ethnicity (p < 0.0001), and education (p < 0.0001). The maternal demographic characteristics (age, race and ethnicity, and education) are all below the common significance threshold of 0.05 and are statistically significant factors associated with the SMM rate.

Table 6: Severe Maternal Morbidity by Maternal Demographics, Nevada 2022–2023

Maternal Demographics	Count of SMM Cases	Rate per 10,000 Deliveries	Count of All Deliveries	Percent of All Deliveries	Percent of SMM Cases		
Maternal Age (Years)							
<=19	55	249.0	2,209	4.10%	5.3%		
20-24	172	176.6	9,742	18.20%	16.5%		
25-29	266	174.7	15,230	28.50%	25.5%		
30-34	288	185.0	15,568	29.10%	27.6%		
35-39	187	218.5	8,557	16.00%	17.9%		
>=40	75	353.1	2,124	4.00%	7.2%		
Race/ Ethnicity							
White	300	155.3	19,318	36.20%	28.8%		
Black	197	273.6	7,201	13.50%	18.9%		
Native American	12	327.0	367	0.70%	1.2%		
Asian	140	271.4	5,158	9.70%	13.4%		
Hispanic	374	179.1	20,886	39.10%	35.9%		
Other	5	245.1	204	0.40%	0.5%		
Unknown	15	506.8	296	0.60%	1.4%		
Education							
Less than High School	167	243.9	6,848	12.80%	16.0%		
High School Graduate	379	213.7	17,738	33.20%	36.3%		
Some College	249	172.4	14,439	27.00%	23.9%		
College Graduate or Higher	201	161.1	12,477	23.40%	19.3%		
Unknown	47	243.8	1,928	3.60%	4.5%		
Health Insurance Status*							
Medicaid	446	208.2	21,417	40.10%	42.8%		
Other Government	19	197.7	961	1.80%	1.8%		
Private	543	186.9	29,057	54.40%	52.1%		
Self-pay	26	214.0	1,215	2.30%	2.5%		
Other	9	133.9	672	1.30%	0.9%		
Unknown	0	0.0	108	0.20%	0.0%		

<sup>\*</sup> Health Insurance status indicates the primary payer for the delivery as recorded on hospital discharge form.

Table 7 shows the maternal prenatal and delivery-related characteristics have p-values below the common significance threshold of 0.05, indicating that they are statistically significant factors associated with the SMM rate. Specifically, prenatal care initiation (p < 0.0001), adequacy of prenatal care (p < 0.0001), parity (p < 0.0001), method of delivery (p < 0.0001), plurality (p < 0.0001), and chronic disease status (p < 0.0001) are all significantly associated with the SMM rate.

Table 7: Severe Maternal Morbidity by Maternal Prenatal and Delivery-Related Characteristics, Nevada 2022–2023

Maternal Prenatal and Delivery-Related Characteristics	Count of SMM Cases	Rate per 10,000 Deliveries	Count of All Deliveries	Percent of All Deliveries	Percent of SMM Cases				
Prenatal Care Initiation	<u> </u>								
No Care	100	391.7	2,553	4.8%	9.6%				
First Trimester	701	176.5	39,708	74.3%	67.4%				
Second Trimester	164	196.5	8,347	15.6%	15.8%				
Third Trimester	37	233.3	1,586	3.0%	3.6%				
Had Care but Unknown	16	237.0	675	1.3%	1.5%				
Start Date									
Unknown	25	445.6	561	1.0%	2.4%				
Adequacy of Prenatal Care									
Data Missing/Unknown	144	360.1	3,999	7.5%	13.8%				
Inadequate	132	228.2	5,784	10.8%	12.7%				
Intermediate	80	154.9	5,163	9.7%	7.7%				
Adequate	295	147.5	20,001	37.4%	28.4%				
Adequate Plus	392	212.1	18,483	34.6%	37.7%				
Parity									
0 Previous Live Births	421	202.5	20,788	38.9%	40.5%				
1 Previous Live Births	234	150.2	15,583	29.2%	22.5%				
2+ Previous Live Births	385	227.0	16,961	31.7%	37.0%				
Unknown	3	306.1	98	0.2%	0.3%				
Method of Delivery*									
Repeat Cesarean	296	347.3	8,524	15.9%	28.5%				
Primary Cesarean	379	382.9	9,898	18.5%	36.4%				
Vaginal	368	105.1	35,008	65.5%	35.4%				
Plurality									
Singleton Birth	971	184.7	52,571	98.4%	93.4%				
Multiple Birth	72	838.2	859	1.6%	6.9%				
Pre-Pregnancy BMI~									
Underweight (<18.5)	33	179.1	1843	3.40%	3.20%				
Normal Weight (18.5- 24.9)	370	186.3	19861	37.20%	35.60%				
Overweight (25.0 - 29.9)	249	174.5	14267	26.70%	23.90%				
Class I (30.0 - 34.9)	185	202.9	9117	17.10%	17.80%				
Class II (35.0 - 39.9)	89	206.3	4314	8.10%	8.60%				
Class III (>=40)	70	231.5	3024	5.70%	6.70%				
Unknown	44	432.6	1017	1.90%	4.20%				
Chronic Disease^									
No Chronic Disease	979	189.3	51,705	96.7%	94.1%				
Any Chronic Disease	64	371.0	1,725	3.2%	6.2%				

<sup>\*</sup>Method of delivery was identified from hospital discharge data using ICD-10 codes. Four indicators were not carried over to ICD-10-CM codes system from ICD -9-CM.

<sup>~</sup> Pre-pregnancy BMI was calculated using the formula (weight(lb.)/height(in)^2) \*703 with mother's weight and height as recorded on birth certificate.

<sup>^</sup> Any chronic disease includes deliveries to pregnant people with chronic hypertension, pre-existing diabetes or chronic heart disease as recorded on birth certificate.

# **Data Summary**

#### **Maternal Mortality**

#### Pregnancy-Associated Death (PAD)

The pregnancy-associated death ratios in the years 2022 and 2023 have decreased from the ratios in 2020-2021 (from a high of 119.1 per 100,000 births in 2020 to a low of 98.4 per 100,000 live births in 2023). Pregnancy-associated death rates have decreased from 6.3 per 100,000 live births in 2020 to 3.7 per 100,000 live births in 2022 and then a slight increase at 4.6 in 2023. The percentage of PAD cases with Medicaid in Nevada has increased from 46.2% to 64.5% between 2018 and 2023

In the years 2022 to 2023, Black, non-Hispanic Nevadans had the highest pregnancy-associated death ratio at 196.1 per 100,000 live births followed by White, non-Hispanic Nevadans at 88.1 per 100,000 live births.

Nevadans with a maternal age of 35 and older accounted for 25% of pregnancy-associated deaths, and the 10 to 19 age group had the highest pregnancy-associated death ratio at 241.9 per 100,000 live births.

The most common underlying cause of death was *non-transport accidents*, accounting for 23.6% of all pregnancy-associated deaths. The second most common cause of death was *Pregnancy*, *childbirth*, *and the puerperium* at 21.8% of pregnancy-associated deaths.

#### Pregnancy-Related Death (PRD)

The pregnancy-related death data is available through 2019; the highest PRD death ratio occurred in 2017, at 33.7 per 100,000 live births increasing from previous years. The highest pregnancy-related death rate was also in 2017 at 2.0 per 100,000 women of reproductive age.

During 2018 to 2019, Black, non-Hispanic Nevadans had the highest pregnancy-related death ratio at 49.9 per 100,000 live births and 29% of the pregnancy-related deaths occurring in this time.

Black, non-Hispanic Nevadans had the highest death rate at 4.3 per 100,000 women of reproductive age.

Nevadans aged 35-39 had the highest PRD ratio at 69.0 per 100,000 live births, followed by 40+ age group at a ratio of 40.4 per 100,000 live births.

During 2018 and 2019, the most common underlying causes of pregnancy-related death were *Hemorrhage*, which accounted for 29.4% of all pregnancy-related deaths, followed by *Other non-cardiovascular conditions and Infection* both accounted for 17.6%, *Hypertensive disorders of pregnancy* and *Cardiovascular conditions* both accounted for 11.8%, *Thrombotic embolism, and Cardiomyopathy* both accounted for 5.9% of all pregnancy-related deaths.

#### **Maternal Deaths**

There were 27 maternal deaths in Nevada from 2016 to 2019.

The highest ratios were in 2017 at 25.2 per 100,000 live births and a rate of 1.5 per 100,000 women of reproductive age.

By race and ethnicity, the Nevadans who died were 9 White, non-Hispanic, 7 Black, non-Hispanic, 4 Asian/Pacific Islander and 7 Hispanic. There are 6 Nevadans for the age group 10-29, 7 for age group 30-34, and 14 for age group above 35.

#### **Severe Maternal Morbidity**

Nevada's Severe Maternal Morbidity (SMM) rate has increased from 2018 to 2021 and then decreased in 2022 with highest rate in 2021 at 205.0 per 10,000 deliveries. The percentage of SMM Cases with Medicaid in Nevada has decreased from 67.7% to 63.0% between 2018 and 2023

Most deliveries with SMM in 2022 to 2023 were associated with one indicator (86%). The top three leading diagnosis-based indicators for SMM were *Disseminated intravascular coagulation* (16.8 per 10,000 deliveries), *Adult respiratory distress syndrome* (16.1 per 10,000 deliveries), *and Acute Renal Failure* (14.6 per 10,000 deliveries). The leading procedure-based indicator was *Blood transfusion*.

When comparing maternal demographic characteristics, maternal age, race/ethnicity, education, prenatal care initiation, adequacy of prenatal care, parity, method of delivery, plurality, and chronic disease are all risk factors for severe maternal morbidity.

AI/AN, non-Hispanic Nevadans accounted for 0.7% of SMM cases but had the highest SMM rate followed by Black, non-Hispanic Nevadans who accounted for 13.5% of SMM cases (327.0 and 273.6 per 10,000 deliveries, respectively). Nevadans aged 40 years and older had the highest rate of SMM (353.1 per 10,000 deliveries) but accounted for only 4.0% of cases. The 25-29 age group had the lowest rate of SMM (174.7 per 10,000 deliveries) and accounted for 28.5% of cases.

# **MMRC Support Staff and Other Acknowledgements**

The Nevada MMRC functions with support of staff from the DPBH, Maternal, Child and Adolescent Health Section. A special thanks to Robyn Cunnally, Registered Nurse, Joan Stewing, Registered Nurse, Max Moskowitz, MPH, Aisha Bowen, MSW, Cortnee Scurry, MSW, and Praseetha Balakrishnan, MS. Ghasi Phillips-Bell, ScD, provided appreciated support related to the creation of data infographics. Office of Analytics MMRC support is crucial and deeply appreciated.

The MMRC gives a special thanks to Tegan Callahan, MPH, Julie Zaharatos, MPH, Ashley Murray, MPH, and Arielle Arzu, MPH, CHES, from the CDC, Misty Vaughan Allen, Suicide Prevention Coordinator, Nevada Office of Suicide Prevention, Stephanie Herrera and Freq Quihuis, Office of Vital Records, for their guidance, expertise, and support.

DPBH would like to thank all members of the MMRC and Advisory Committee, support staff, and local and federal partners. The members of both committees volunteer their time and expertise and are passionate about minority health issues and committed to eliminating health disparities.

The families who shared information in informant interviews are deeply appreciated for their generosity in sharing crucial information in the hopes of preventing other families from experiencing a similar, devastating loss. This report is dedicated to the memories of all the individuals lost to maternal mortality and to their loved ones.

Supported by the following grants in the Nevada Division of Public and Behavioral Health State System Development Initiative: H18MC00032 Enhancing Reviews and Surveillance to Eliminate Maternal Mortality: NU58DP007804

Title V Maternal and Child Health Block Grant: 6-BO4MC52938

# **Advisory Committee of the Office of Minority Health and Equity Members**

#### **Chair**

#### Nicholas J. Dunkle

Diversity & Initiatives Outreach Coordinator, School of Medicine, University of Nevada – Reno

Vice Chair
Samuel J. Hickson, Ph.D., LMSW, MSSA, MBA, ACE-CHC
Clinical Trials Rater, M3 Wake Research

Members
Bishop Bonnie L. Radden
CEO, The Gathering Place

#### Dr. Andrew Thomas Reyes, Ph.D., RN

Associate Professor, School of Nursing, University of Nevada—Las Vegas Editor, International Journal of Nursing Education Scholarship

President-Elect, Asian American Pacific Islander Nurses Association of Nevada

#### Nancy J. Bowen, MAIOP

Chief Executive Officer, Nevada Primary Care Association

#### Rev. Dr. Debra A. Whitlock Lax

Bethel AME Church

#### **Tiara Flynn**

Founder/Owner, The Phenomenal Mama

#### Margarita "Maggie" Salas Crespo

Director of Policy, Advocacy & Strategic Engagement, NReal Media Strategies

## Angela "Angie" Wilson

Director, Reno-Sparks Indian Colony Tribal Health Center

**LEGISLATIVE ADVISOR: Senator Rochelle Nguyen** 

# **Maternal Mortality Review Committee Members**

#### Chai

#### Sandra Koch, MD, FACOG

Carson Medical Group, Carson City, NV

#### Members (current and past during this reporting period)

#### Ashlynn Badertscher, RN

Saint Mary's Regional Medical Center, Reno, NV

#### David Jackson, MD

Maternal Fetal Medicine
Kirk Kerkorian School of Medicine at UNLV
Professor and Chair
Department of Gynecologic Surgery and Obstetrics

#### **Erika Washington**

Executive Director, Make It Work Nevada, Las Vegas, NV

#### Farzad Kamyar, MD, MBA

Psychiatry, Addition Medicine Specialty High Risk Pregnancy Center, Las Vegas, NV

#### James Alexander, MD, MFM

University of Nevada, Reno, School of Medicine OBGYN Chair

#### Jennifer Vanderlaan, PhD, MPH, RN, CNM

University of Nevada, Las Vegas School of Nursing, Las Vegas, NV

#### Jollina Simpson, IBCLC, Emeritus

Executive Directior, Kijiji Sisterhood

#### Joseph Adashek, MD, FACOG

Maternal-Fetal Medicine Director, Valley Health Systems President, Nevada State Medical Association Founder, Desert Perinatal Associates

## Laura Knight, MD

Washoe County Regional Medical Examiner's Office, Washoe County

#### Letitia Anderson, MD, FACC

Governor Nevada Chapter American College of Cardiology Chief of Staff Sierra Medical Center, Reno, Nevada Associate Professor University of Nevada Reno School of Medicine

## Melanie Rhee, LCSW

Las Vegas, Nevada

#### Melinda Hoskins, MS, RN, CNM, IBCLC

Humboldt General Hospital, Women's Health Center

# **Appendix A**

## Complete List of SMM Indicators and Associated ICD-10-CM Codes

Classification	Severe Maternal Morbidity Indicator	ICD-10/Procedure Codes				
	Acute myocardial infarction	121.xx, 122.x				
	Aneurysm	171.xx, 179.0				
	Acute renal failure	N17.x, O90.4				
	Adult respiratory distress syndrome	J80, J95.1, J95.2, J95.3, J95.82x, J96.0x,				
		J96.2x, R09.2				
	Amniotic fluid embolism	O88.1x				
	Cardiac arrest/ventricular fibrillation	I46.x, I49.0x				
	Disseminated intravascular coagulation	D65, D68.8, D68.9, O72.3				
	Eclampsia	O15.x				
	Heart failure/arrest during surgery or procedure	197.12x, 197.13x, 197.710, 197.711				
Diagnosis	Puerperal cerebrovascular disorders	l60.xx-l68.xx, O22.51, O22.52, O22.53, l97.81x, l97.82x, O873				
	Pulmonary edema/Acute heart failure	J81.0, I50.1, I50.20, I50.21, I50.23, I50.30, I50.31, I50.33, I50.40, I50.41, I50.43, I50.9				
	Severe anesthesia complications	O74.0, O74.1, O74.2, O74.3, O89.0x, O89.1, O89.2				
	Sepsis	O85, O86.04, T80.211A, T81.4XXA, R65.20, A40.x, A41.x, A32.7				
	Shock	O75.1, R57.x, R65.21, T78.2XXA, T88.2XXA, T88.6 XXA, T81.10XA, T81.11XA, T81.19XA				
	Sickle cell disease with crisis	D57.0x, D57.21x, D57.41x, D57.81x				
	Air and thrombotic embolism	l26.x, O88.0x, O88.2x, O88.3x, O88.8x				
	Conversion of cardiac rhythm	5A2204Z, 5A12012				
		30230H0, 30230K0, 30230L0, 30230M0,				
		30230N0, 30230P0, 30230R0, 30230T0,				
		30230H1, 30230K1, 30230L1, 30230M1,				
		30230N1, 30230P1, 30230R1, 30230T1,				
		30233H0, 30233K0, 30233L0, 30233M0,				
		30233N0, 30233P0, 30233R0, 30233T0,				
		30233H1, 30233K1, 30233L1, 30233M1,				
	Blood transfusion	30233N1, 30233P1, 30233R1, 30233T1,				
		30240H0, 30240K0, 30240L0, 30240M0,				
Procedure		30240N0, 30240P0, 30240R0, 30240T0,				
		30240H1, 30240K1, 30240L1, 30240M1,				
		30240N1, 30240P1, 30240R1, 30240T1,				
		30243H0, 30243K0, 30243L0, 30243M0,				
		30243N0, 30243P0, 30243R0, 30243T0,				
		30243H1, 30243K1, 30243L1, 30243M1,				
		30243N1, 30243P1, 30243R1, 30243T1				
	Hysterectomy	OUT90ZZ, OUT94ZZ, OUT97ZZ, OUT98ZZ, OUT9FZZ, OUT90ZL				
	Temporary tracheostomy	0B110Z4, 0B110F4, 0B113Z4, 0B113F4, 0B114Z4, 0B114F4				
	Ventilation	5A1935Z, 5A1945Z, 5A1955Z				
į.	<del></del>					